

CYCLOPHARM

USFDA Approval Progress Update

05 April 2023

SAFE HARBOUR STATEMENT

Certain views expressed here contain information derived from publicly available sources that have not been independently verified.

The presentation includes certain statements, estimates and projections with respect to the anticipated future financial performance of Cyclopharm Limited and as to the markets for the company's products. Such statements, estimates and projections reflect various assumptions made by the directors concerning anticipated results, which assumptions may or may not prove to be correct. Cyclopharm Limited has not sought independent verification of information in this presentation.

While the directors believe they have reasonable grounds for each of the statements, estimates and projections and all care has been taken in the preparation, no representation or warranty, express or implied, is given as to the accuracy, completeness or correctness, likelihood of achievement or reasonableness of statements, estimates and projections contained in this presentation. Such statements, estimates and projections are by their nature subject to significant uncertainties, contingencies and assumptions.

To the maximum extent permitted by law, none of the Cyclopharm Limited, its directors, employees or agents, nor any other person accepts any liability, including, without limitation, any liability arising out of fault or negligence, for any loss arising from the use of information contained in this presentation.

All references to dollars unless otherwise specified are to Australian dollars.

This presentation was approved and authorised for release by James McBrayer, Managing Director, CEO and Company Secretary.



A World Leading Diagnostic Imaging Company

Recovery in FY 2022 continued from initial COVID-19 impact in primary country markets with record sales of **\$23.2m**. (Technegas sales \$13.66m up 4.1% - Third-party sales \$9.22 up 124% compared to 2021)

Continued underlying profitability and positive cash flow from sales of Technegas across 64 countries with additional revenues growing from third party distribution

Progress towards USA market entry – CRL Reply submitted 30 March 2023 triggering six-month USFDA review

2

3

4

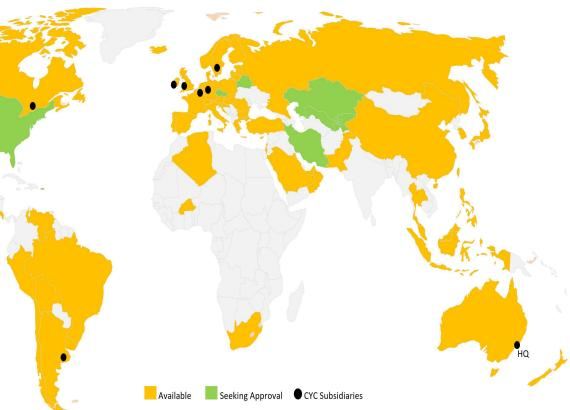
5

6

Regulatory renewals in existing markets achieved in under the new MDR and renewed MDSAP regimes

Journal publication highlighting "Beyond PE" studies that **expand clinical applications** to include asthma, COPD, Long COVID.....expected mid-2023

Board renewal complete – skills in place for the next phase of growth



Strong Balance Sheet to fully fund growth strategy - \$20.3 m net cash as at 31 December 2022



TECHNEGAS

Product Overview

Cyclopharm's leading product is the Technegas technology system

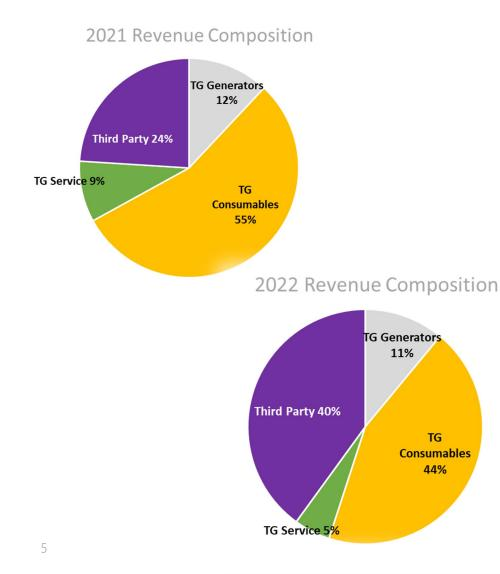
- The Technegas[®] proprietary technology provides high quality diagnostic functional lung imaging.
- Historically used to diagnose the presence of blood clots in the lung otherwise known as Pulmonary Embolisms (PE). With advances in complementary technology, the potential for use in other indications *Beyond PE* is rapidly evolving.
- In a clinical setting, the patient inhales, in only a few breaths, an ultrafine dispersion of Technegas[®] particles. Once inhaled and deposited in the lungs, Technegas[®] images are then captured by using conventional nuclear medicine scanning equipment.



- The Technegas[®] images provide the clinician an understanding of how well the patient's lungs are functioning across a range of disease states.
- The Technegas[®] Generator is installed in the nuclear medicine department. Revenue is generated annually from ongoing service contracts.
- Consumable components are inserted into the Technegas[®] Generator which then produce the gas like particles that are inhaled by the patient. The consumables which deliver Technegas[®] are single patient use items.



FOUNDATIONS IN PLACE





Technegas[®] is a global market leader with significant near-term growth potential in the **USA market & Beyond PE**

- Record Revenues of \$23.2m in 2023 up 31% (\$17.7m in 2021)
- Total global sales of over **\$123.2m** AUD from 2015 to 2022
- Technegas[®] currently available in over **64 countries**
- Over **4,600,000** patient procedures performed since first approved
- 1,600 Technegas[®] generators sold globally since first approved
- Europe represents 54% of global revenue in 2022
- Canada was the largest single country market by volume followed closely by France
- CYC's **underlying business is profitable,** and the company has a history of paying **dividends**.
- Stable gross margins of greater than **69%** in 2022- (72% in 2021)
- Over 70% of historical revenue is **recurring consumable sales** (72% in 2020)
- Significant growth in Third Party Sales equaling \$9.2m in 2022 (\$4.1m in 2021)
- Significant COVID-19 tailwind resulting from safety concerns that exist with competitive nuclear medicine products...
- Generator placement rollout strategy to be deployed for rapid USA market
 penetration and USFDA compliance
 Cignificant increasion of the UCA of the second strategy to be deployed for rapid USA market
 cyclopharm
- Significant immediate USA demand

TECINEGAS

Counting Down to USA Launch





USA Demand Established

The Wait Is Nearly Over

Technegas generator placement strategy targeting rapid deployment and drive highly profitable consumable sales

Multiple letters from leading clinicians, front-line workers and the SNMMI have petitioned the USFDA for the approval of Technegas™. *Clinical Nuclear Medicine journal article published 27 Oct 2022 states Technegas "is an excellent imaging option for assessing pulmonary airways and offers unique advantages during the COVID-19 pandemic" and "once approved in the USA is likely to cause a shift (clinical shift) to SPECT".

Demand already established in the US from:

5

6

- Extensive body of clinical evidence underscoring clinical superiority
- Real World Evidence in over 64 countries
- ✓ Well known and **established technology** globally with significant support of KOL's
- COVID-19 safe as compared to competing nuclear medicine products
- ✓ 420 and growing Expressions of interest registered to date by prospective customers



Unlike most newly approved medical devices, our **focus will be on installation and training** staff, as opposed to a large sales team due to inbound demand

Distribution, Installation and service to predominantly to be outsourced – keep fixed cost base low, can scale up or down easily

Reimbursement is already established – reimbursement framework is based on procedure codes



*Le Roux P, et al. Ventilation Scintigraphy With Radiolabeled Carbon Nanoparticulate Aerosol (Technegas), J Clinical Nuc Med Oct 2022, doi: 10.1097/RLU.000000000004426

15%/600k

TECHNEGAS

\$180m USD* IMMEDIATE PULMONARY EMBLOLISM MARKET OPPORTUNITY

Nuclear Medicine CTPA

85%/3.4M



600K Nuclear Medicine Ventilation Procedures p.a.

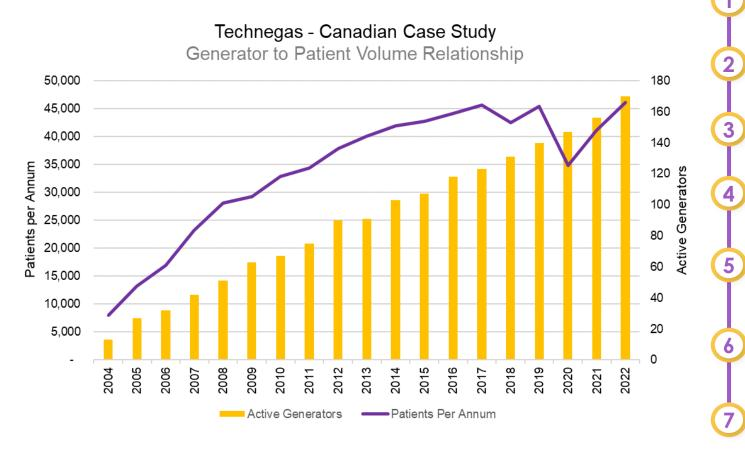
- The Company estimates 4,000,000 patient procedures are conducted in the USA per annum to diagnose pulmonary embolism (15% Nuclear Medicine – 85% CTPA)
- ~600,000 Nuclear Medicine Ventilation <u>pre-COVID</u> procedures equals
 \$90m USD
- Target market for Technegas[®] in the USA equates to ~480,000 patient procedures of the total 600,000 procedures.
- The USA represents the single largest market for Technegas[®] with half of the world's nuclear medicine departments
- Subject to a successful FDA approval, the Company is targeting US commercialisation in mid 2023
- First priority following USFDA approval is to repeat our Canadian experience by first displacing Xe133 followed by DTPA as the standard of care nuclear medicine diagnostic product
- 3D SPECT imaging using Technegas[®] is proven to be clinically superior and safer than CTPA¹. Once commercialised Cyclopharm will target to double the existing nuclear medicine PE market dominated by CTPA from 15% to 30%.
- In addition to seeking USFDA approval the company will continue to expand the use of Technegas[®] into disease states exponentially larger than the existing markets **Beyond PE**

* Revenue and patient volume projections based on internal company analysis **Leblanc M, et al. CANM 2018; https://canmInvestor Update



acmn.ca/resources/Documents/Guidelines_Resources/MasterDocument_Final_Nov_21_incl-Exec-Sum_ver3_Dec.%2012_.pdf

TECHNEGAS® The Canadian Case Study



Canada is Cyclopharm's largest single country market

Market leader for diagnosing PE

COVID – Patient volumes have recovered with further site conversion Represents a strong indicator of USA acceptance

Xe-133 rapidly displaced by early adopters

Close correlation with the number of active generators and annual consumable sales

Canadian Market driven by public healthcare sector and budget cycles

Market launch initiated province by province, leveraging off pilot sites



WHAT THE GUIDELINES SAY ABOUT TECHNEGAS®:

Endorsed by the guidelines from the <u>European¹⁻²</u> and the <u>Canadian³</u> Associations of Nuclear Medicine (EANM & CANM)

- 1Bajc M, et al. Eur J Nucl Med Mol Imaging 2019; [Epub ahead of print]: https://link.springer.com/content/pdf/10.1007%2Fs00259-019-04450-0.pdf
- 2Bajc M, et al. Eur J Nucl Med Mol Imaging 2009; 36(8): 1356-70; https://eanm.org/publications/guidelines/gl_pulm_embolism_part1.pdf
- 3. Leblanc M, et al. CANM 2018; https://canmacmn.ca/resources/Documents/Guidelines_Resources/MasterDocument_Final_Nov_21_incl-Exec-Sum_ver3_Dec.%2012_.pdf 2.a

- " Using 99m-Tc-Technegas is according to clinical experience **better than the best aerosols** "
- " Technegas® **facilitates interpretation**, particularly in COPD"

" For ventilation, $99m\text{-}Tc\ Technegas^{\texttt{B}}$ is the best-aerosol particularly in patients with COPD "

" Liquid aerosols are inferior for SPECT and should not be used unless Technegas" is not available "

" The **best widely available agent for ventilation** is 99m-Tc-Technegas "

" Because of the very small particle size, this agent is distributed in the lungs almost like a gas and deposited in alveoli by diffusion, where they remain stable, thus **providing the best possible images for ventilation** SPECT "

" Another advantage is that only a few breaths are sufficient to achieve an adequate amount of activity in the lungs, **reducing time and personnel exposure to radiation**"

" Technegas[®] is considered the **agent of choice** in the COPD population as there is less central airway deposition, better peripheral penetration, and it does not wash out as quickly as traditional aerosols "





Beyond PE

Exponential Global Growth Potential

Indication Expansion – The Importance, Urgency & Opportunity Beyond PE

3



Lung Disease in 2019 accounted for 6 million deaths worldwide (12% of all deaths)

COPD and Lower Respiratory Infections and Lung Cancer will be the 3rd, 4th and 6th largest causes of death by 2030.

"Over and underdiagnosis of Lung Disease has a **huge** economic impact. COPD misdiagnosis revealed that the under or over diagnosis and prevalence of this disease was 56.7–81.4% and 29.0–65.0%, respectively leading to 55.4% squandering of treatment costs²"

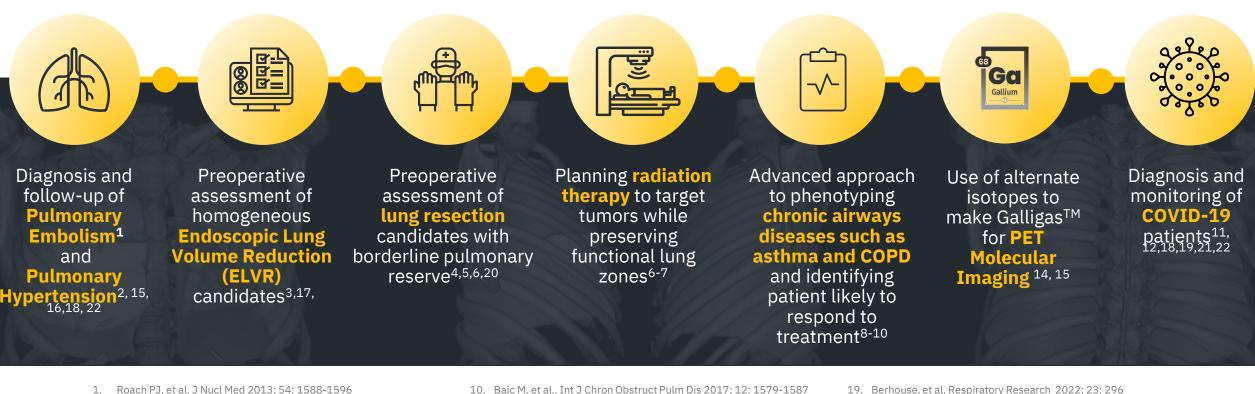
Misdiagnosis can be **fatal**

Exponential Growth Potential for Technegas

1. World Health Organisation - The top 10 causes of death 2019 (who.int)

2. Munir, M., Setiawan, H., Awaludin, R. *et al.* Aerosolised micro and nanoparticle: formulation and delivery method for lung imaging. *Clin Transl Imaging* (2022). https://doi.org/10.1007/s40336-022-00527-3

Beyond PE applications of V/Q SPECT(/CT)



- 2. Ohira H, et al. J Nucl Cardiol 2015;22(1): 141-157
- Hsu K, et al. J Bronchology Interv Pulmonol 2018; 25(1): 48-53 3.
- Mortensen J, Berg RMG. Semin Nucl Med 2019; 49(1): 16-21 4.
- Wechalekar K, et al. Semin Nucl Med 2019; 49(1): 22-30 5.
- 6. Elojeimy S, et al. AJR Am J Roentgenol 2016; 207(6): 1307-1315
- Eslick EM, et al. Semin Nucl Med 2019; 49(1): 31-36 7.
- Farrow C, King GG. Semin Nucl Med 2019; 49(1): 11-15 8.
- 9. Jögi J, et al. Int J Chron Obstruct Pulmon Dis 2014; 10: 25-30

- 10. Bajc M, et al.. Int J Chron Obstruct Pulm Dis 2017; 12: 1579-1587
- 11. Verger A, et al. Eur J Nucl Med Mol Imaging 2020; 47(11): 2709-2710
- 12. Baloul A, et el, Eur J Nuc Med Mol Imaging 2021; 48(8):2525-2530
- 13. Bajc M, et al, Clin Med Insights 2021; Vol 14 1-4
- 14. Blanc-Beguin F, et al, Mol Img Bio 2021, 23:62-69
- 15. Currie G, J Nuc Med Tech 2021; 49:313-319
- 16. Ozguven, S, et al; Mol Imag Rad Therapy; 2021: 30:28-33
- 17. Tee, et al; Intrevent Pulmonology; 2021, DOI 10.1159/000515336
- 18. Le Roux, et al, J Nuc Med July 2022, 63 (7) 1070-1074

- 19. Berhouse, et al, Respiratory Research 2022; 23: 296
- 20. Ridiadia, et al, ATS Abstract; doi.org/10.1164/ajrccmconference.2022.205.1 MeetingAbstracts.A2554
- 21. Venegas C, et al, ATS Abstract; doi.org/10.1164/ajrccmconference.2022.205.1
- 22. Le Roux, et al; Clinical Nuclear Medicine, 27 Oct 2022; doi: 10.1097/RLU.000000000004426

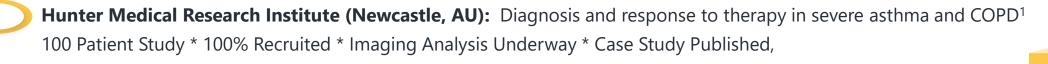


Technegas[®] is a registered product of Cyclomedica Australia Pty Ltd

Technegas[®] is not clinically available in the USA

Beyond Pulmonary Embolism Initiatives Underway

6 Cyclopharm sponsored Beyond PE clinical trials



Woolcock Institute (Sydney, AU): Diagnosis and response therapy in mild to moderate COPD³ 25 Patient / 75 Scan Protocol * 61% Completed

CHUM (Montreal, CA): Early detection of COPD in asymptomatic smokers⁴ 30 Patient Study * 100% Recruited * Analysis complete * First Draft Underway

Dalhousie (Halifax, CA): Post-lung transplant patients 30 Patient Study * 30% Recruited – COVID Hold

PATIENT MANAGEMENT & SCREENING Response to Therapy and Personalized Medicine

INTERVENTIONAL THERAPIES LVRS, ELVR, Transplant, Lung Cancer

CHRONIC AIRWAY DISEASES COPD – Asthma

PULMONARY EMBOLISM (PE) VTE – CTEPH - PH

McMaster University Firestone Institute (Hamilton, CA): Ventilation in lung cancer patients pre and post lung resection ² 50 Patients (100 scans) 100% Recruited * Abstract presented at American Thoracic Society May 2022 Preliminary Paper approved by the Canadian Journal of Respirology with publication pending in the Journal of Frontiers in Physiology

McMaster University Firestone Institute (Hamilton, CA): COVID-19 Related Lung Ventilation and Perfusion Injury⁵ 42 (84 scans) 85% Recruited * Abstract to be presented at the American Thoracic Society May 2023

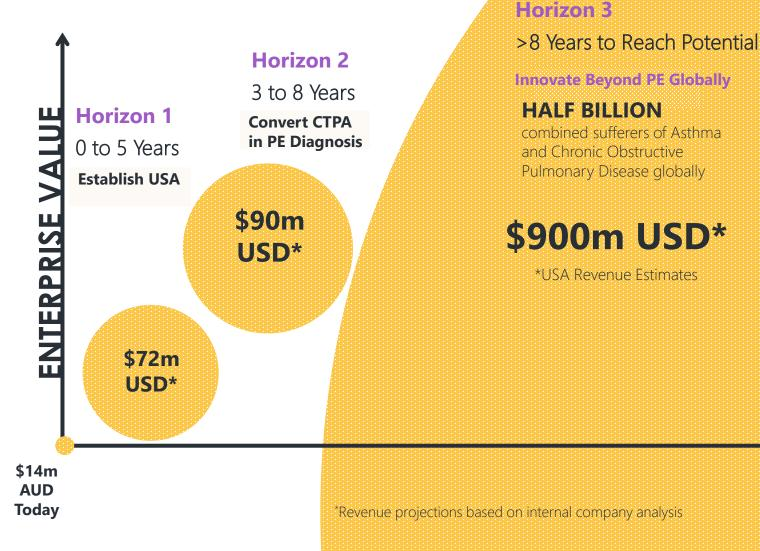
1. ACTRN12617001275358 - Can functional lung ventilation imaging identify treatable traits in obstructive airway disease

https://clinicaltrials.gov/ct2/show/NCT04191174?term=technegas&draw=2&rank=3
 http://invactor.gov/ct2/show/NCT04191174?term=technegas&draw=2&rank=3

- http://investor.cyclopharm.com/site/PDF/1561_0/BetterDefiningAirwaysDiseasewithTechnegas https://ichqcp.net/clinical-trials-registry/NCT03728712
- https://icligcp.net/clinical-trials-registry/NCT0372871
 https://clinicaltrials.gov/ct2/show/NCT04549636



THREE VALUE HORIZONS



THE FUTURE IS NOW

Clinical trial program – commenced 2016

KOL Engagement – detailing directly to Australian Respiratory Physicians

Infrastructure Development – 8 Offices directly servicing 18 out of the 64 countries globally where Technegas is available

On 31 March 2023 CYC finalized the acquisition DuPharma based in **Copenhagen Denmark**

4

3

Global Installed Footprint to leverage Growth Objectives



KEY Catalysts for the Next 2 Years



FDA approval for Technegas expected late 2023

First sales in US announce (shortly after approval)

Ongoing updates on Generators placed in US



2

3

Clinical proof of concept & validation in new substantive respiratory



CYCLOPHARM INVESTMENT CASE









Underlying business is cash positive and issuing dividends

First in Class

Established Gold Standard Proprietary product sales to 64 countries with over 4.6 million patient procedures to date

Clinical Agent of Choice referenced by name in multiple clinical guidelines



Recurring Revenue

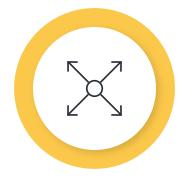
From single patient consumables Similar to an annuity model



USFDA Approval

Set to quadruple the size of the existing PE business, based on significant existing demand with a COVID-19 as an accelerator.

> Further leverage penetration into the CTPA market



Technegas Product expansion

Indications beyond PE into chronic respiratory disease management could deliver exponential growth. <u>Market</u> <u>Development already</u> <u>underway!</u> **cyclo**pharm



THANK YOU

USFDA UPDATE

Progress Towards Approval Late 2023 with Significant Commercialisation Progress Achieved

Pre-Approval Inspection (PAI) conducted 30 March to 7 April 2021

- Inspection based on Drug-Device Combination Product
- Currently providing USDFDA updates every 60 Days
- Facility Modifications Workflow and HVAC Upgrade Completed to ISO 8 Standards
- All items identified in the PAI have been completed

Complete Response Letter (CRL) Received 26 June 2021

- Majority of CRL focused on:
 - Drug Product
 - Production
 - Device

5

USFDA Type B Meeting Held 27 January 2022

- 2 Hour Meeting Granted over a 3-hour period
- Clarification received on outstanding elements related to the CRL
- Most activities were required to be progressed sequentially

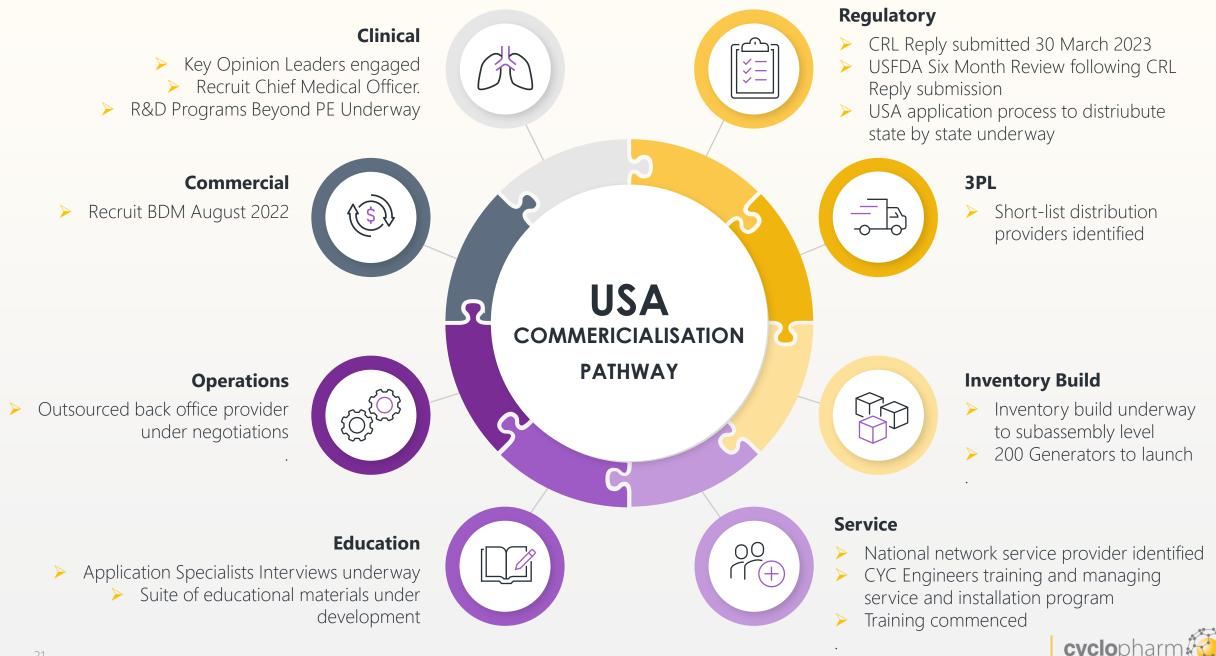
CRL Reply submitted 30 March 2023

• USFDA six-month review initiated

USA Commercialisation Readiness Continues

- Targeting late 2023 for USFDA Approval
- Training of USA service personnel underway
- Inventory Build of 200 Generators for USA Launch in process





SUPERIOR TO COMPETITIVE NUCLEAR MEDICINE PRODUCTS







True radioactive gas inhaled with





Constant inhale -exhale breathing for 15 mins increasing the risk of COVID-19 exposure



Requires special rooms to contain radioactive gas in the event of a release

No 3D images

imaging resulting in

inferior clinical outcomes

DTPA Tc99m



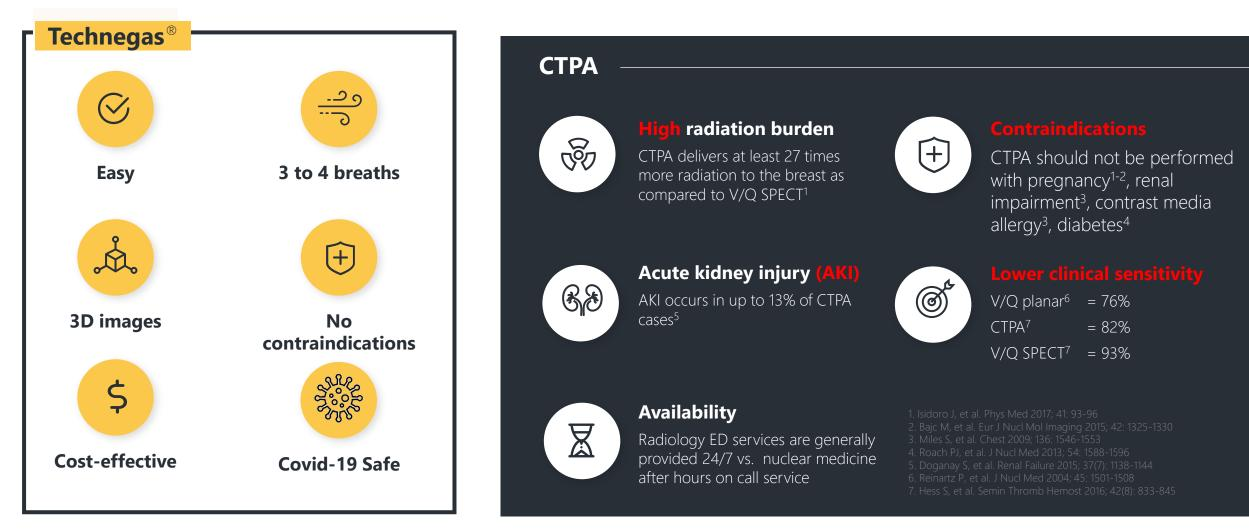
Wet Aerosol



Creates hotspots in presence of small airways lung diseases, a frequent comorbidity in PE, & impacts clinician interpretations



SUPERIOR TO COMPETITIVE IMAGING MODALITIES





RADIATION DOSIMETRY

A nuclear medicine V/Q scan is **exponentially lower** in dose than CTPA

Technique	Effective dose (mSv/MBq)	Effective dose (mSv)	Breast absorbed dose (mGy)	Lung absorbed dose (mGy)	
Ventilation Technegas (20MBq) 1-3	0.015	0.30	0.13	2.2	
Ventilation ^{99m} Tc- DTPA (20MBq) ¹⁻²	0.007	0.14	0.04	0.30	
Ventilation ¹³³ Xe (800MBq) ¹	0.0014	1.12	0.09	0.89	
Perfusion MAA (120MBq) ¹⁻³	0.012	1.44	0.60	7.92	
Low dose CT non-contrast ⁴	NA	~ 1.00	-	-	
CTPA 16 slice ¹	NA	14.4	10-20	10	
CTPA 64 slice ^{1,3}	NA	19.9	22	20	



NUCLEAR MEDICINE PROVIDES BETTER DIAGNOSTIC OUTCOMES IN DIAGNOSING PE

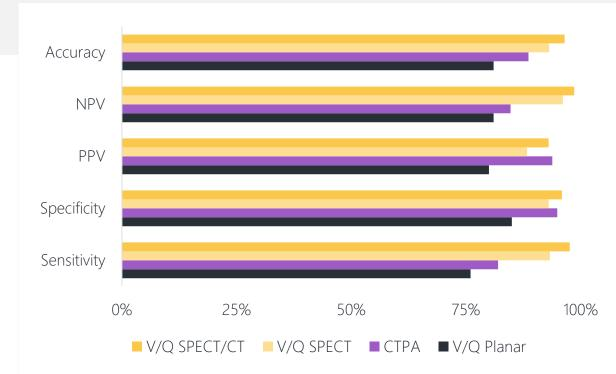
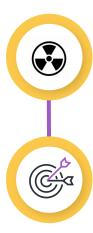


Table: Diagnostic ability of V/Q SPECT/CT¹, V/Q SPECT¹, CTPA¹ and V/Q Planar² to detect PE (adapted from Hess and al, 2016¹ and from Reinartz et al, 2004²)

- V/Q SPECT and V/Q SPECT/CT have shown that V/Q SPECT/CT is superior in most clinical settings with better overall diagnostic performance¹
- In situation of acute PE, chronic PE pregnancy, paediatrics and the COPD population, V/Q SPECT, with or without low-dose CT, can be considered as a first-line investigation to detect PE3 due to:



Its low radiation and no adverse reactions³

Its higher accuracy, sensitivity and negative predictive value when compared to CTPA³

3. Leblanc M, et al. CANM guidelines; Nov 2018: www.canm-acmn.ca/guidelines



USA REIMBURSEMENT IS ESTABLISHED



MEDICARE HOPPS (HOSPITAL OUTPATIENT PROSPECTIVE PAYMENT SYSTEM) \$USD

WWW.SNMMI.ORG

CPT/		Trade	Oct 2019	Jan F 2020	Oct 2019	Jan F 2020	Oct 2019	Final January CY 2020	%
HCPCS	Description	Name	APC	APC	SI	SI	Payment Rate	Payment Rate	Change
78579	Pulmonary ventilation imaging (eg, aerosol or gas)		5591	5591	S	S	\$353.49	\$368.08	4.0%
78580	Pulmonary perfusion imaging (eg, particulate)		5591	5591	S	S	\$353.49	\$368.08	4.0%
78582	Pulmonary ventilation imaging (eg, aerosol or gas) and perfusion imaging		5592	5592	S	S	\$455.52	\$471.93	3.5%
78597	Quantitative differential pulmonary perfusion, including imaging when performed		5591	5591	S	S	\$353.49	\$368.08	4.0%
78598	Quantitative differential pulmonary perfusion and ventilation (eg aerosol or gas), including imaging when performed		5592	5592	S	S	\$455.52	\$471.93	3.5%
78599	Unlisted respiratory procedure, diagnostic nuclear medicine		5591	5591	S	S	\$353.49	\$368.08	4.0%

Nuclear medicine lung imaging reimbursement is based on established procedures and is agnostic as to the ventilation agent used

Technegas[®] will be reimbursed for the full cost of its consumable in the USA from Day 1

(APC) Medicine Procedures, Radiopharmaceuticals, and Drugs





Cyclopharm Board of Directors



David Heaney Chairman

James McBrayer Managing Director & CEO



Dianne Angus Director



Kevin Barrow

Director



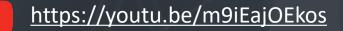
Professor Greg King Director



Professor Greg King MB ChB FRACP PhD Cyclopharm Director

Appointed 27 September 2022





28