
Cyclopharm Limited Annual Report 2009 Cyclopharm Limited and its Controlled Entities

ABN 74 116 931 250



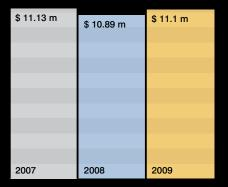
Cyclopharm Limited Annual Report 2009

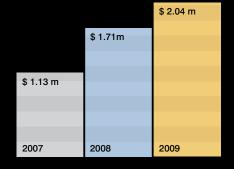
	Page
Financial Highlights	2
Chairman's Letter	3
Managing Director's Review	6
Directors' Report	12
Auditors Independence Declaration	23
Corporate Governance	24
Statement of Comprehensive Income	33
Statement of Financial Position	34
Statement of Cash Flows	35
Statement of Changes in Equity	36
Notes	39
Directors' Declaration	75
Independent Audit Report	76
ASX Additional Information	78
General Information	79

Financial Highlights

	2007	2008	2009	%Change
\$'000	11,128	10,888	11,099	1.93%
\$'000	1,390	1,896	2,568	35.38%
\$'000	1,390	1,896	2,043	7.74%
\$'000	1,131	1,705	2,044	19.89%
cents	0.83	1.20	1.20	0.00%
	\$'000 \$'000	\$'000 11,128 \$'000 1,390 \$'000 1,390 \$'000 1,131	\$'000 11,128 10,888 \$'000 1,390 1,896 \$'000 1,390 1,896 \$'000 1,131 1,705	\$'000 11,128 10,888 11,099 \$'000 1,390 1,896 2,568 \$'000 1,390 1,896 2,043 \$'000 1,131 1,705 2,044

^{*}Normalised Net Profit Before Tax removes the impact of one time costs and revenues. Normalisation adjustments are made for the Clinquest Inc settlement and legal costs of \$2,013,841 and \$797,922 respectively and FDA Development write down of \$691,705.





Sales flat

Net profit after tax up 20%



EPS flat

Chairman's Letter



11 March 2010

Dear Shareholder,

I'm pleased to report that your company, Cyclopharm Limited, achieved a growth of around 20% in it's after tax profit for the 2009 calendar year.

Our core business continues to perform well and indeed there are sound reasons why over the next several years the Technegas business will be even better. Recent studies show the superiority of Technegas over alternate methods of lung imaging. Not only is Technegas superior clinically, there is far less radiation required as compared to the high doses received from CT and the subsequent long-term risks high doses of radiation represent to patients.

It is unfortunate that we still have not obtained approval from the US government to sell our technology in the United States even though we have now undertaken more than 2.4 million patient's studies around the world without a problem.

The American market presently represents more than 50% of the world market and thus our continued expenditure to achieve registration is justified, provided the costs do not become prohibitive. We are hopeful that during calendar 2012 we will have substantially penetrated the American market and shareholders will appreciate that we already have the Technegas machine in a number of elite American hospitals. We believe our success in Canada is indicative of what will happen in the United States as soon as approval is received from the Federal Drug Administration ("FDA"). Overcoming the enormous barrier that the FDA represents has been a struggle for your company but a challenge we similarly share with many other medical technology businesses.

During the 2009 year management was largely focused on its strategic partnership with Macquarie University Hospital in the north-western sector of Sydney. The construction and opening of the hospital has unfortunately been delayed and we now expect to be functioning by May 2010. Cyclopharm's cyclotron and PET (positron emission tomography) facility located within Macquarie University Hospital will play a major role in supplying Sydney's need for specialised time-critical radioactive pharmaceuticals used in the diagnosis of and therapy planning for cancer sufferers and other related research. At the end of calendar 2009 we had spent over \$4 million on the facility and this will double by the time the facility is completed.

The Macquarie University Hospital will have 183 beds supporting 12 state-of-the-art operating theatres. Cyclopharm's scientific director, Prof. Nabil Marcos, will join the faculty of the University as an adjunct professor as well as overseeing the cyclotron and related activities on behalf of Cyclopharm. We have high expectations for the work we will do at Macquarie University in collaboration with the Australian School of Advanced Medicine ("ASAM") which provides postgraduate surgical specialties focused on areas such as oncology and vascular neurosurgery.

In 2009 we also negotiated a joint venture with Alfred Health Solutions to provide all imaging services on-site at the hospital. This is part of our vision to expand the range of activities undertaken by Cyclopharm in the context of our objective of being Australia's premier nuclear medicine company. We also have positioned the company to expand in other regions of Australia.

Your company has already made a substantial contribution to the saving of lives not only in Australia but also in the rest of the world. In relation to cancer (ignoring common skin cancers), it is estimated that one-in-three males and one-in-four females will be directly affected. The company's facility will then enable the identification of the location and extent of certain active cancer cells in the body and will ultimately give patients a greater chance of survival.

Our Managing Director, Mr. James McBrayer, who is also a qualified nuclear pharmacist, has made an outstanding contribution to the further development of the company during his first full year in office. It is a pleasure to work with such a high calibre individual who is dedicated to the vision that I have outlined above.

I also wish to particularly thank Prof. Nabil Morcos for the contribution he has made to the development of the facilities and technology owned by the company. The company is also blessed by having many highly dedicated members of the team and shareholders can justly be proud of having an investment in such a worldclass Australian medical company. I also wish to thank our many loyal customers, shareholders and bankers for their support. I am looking forward to reporting a substantial growth in Cyclopharm during 2010.

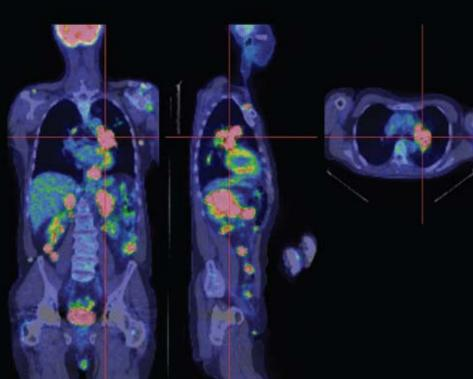
Yours faithfully,

Vanda Gould Chairman



PET Facility and Macquarie Medical Imaging









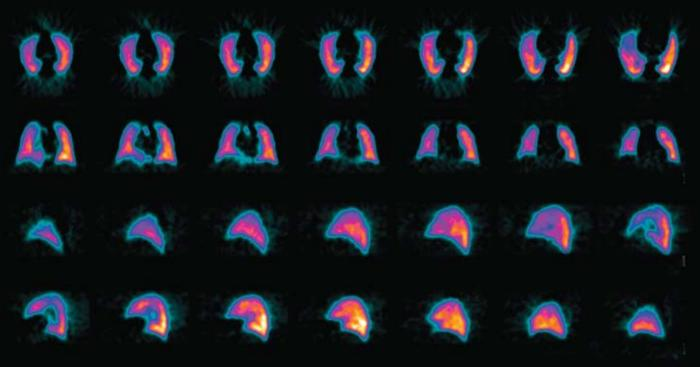
PET Facility and Macquarie Medical Imaging Cyclopharm will commence production of PET radioisotopes in the second quarter of 2010 at Macquarie University Hospital. PET radio-pharmaceuticals are injected into patients and target specific tissues / organs, to help physicians improve their ability to detect and monitor the extent and stage of cancer, neurological disorders and cardiac disease. Cyclopharm in conjunction with Alfred Health Solutions has formed a Joint Venture called Macquarie Medical Imaging to provide all imaging services at Macquarie University Hospital.

Technegas









Technegas

Cyclopharm's proprietary technology Technegas produces radioactive nanoparticles that mimic gases. These particles are a gaseous substance inhaled by patients and are used by physicians to diagnose pulmonary emboli (blood clots in the lungs). Technegas is used in over 55 countries throughout the world. Cyclopharm is seeking approval to sell Technegas into the United States which accounts for approximately half of the potential world market for Technegas.



Features

It is with pleasure that I provide you with the overview of Cyclopharm Limited's ("Cyclopharm") performance for 2009. This past year will prove to be a significant year in your company's history as our foundations are now well established to position Cyclopharm towards becoming Australia's leading nuclear medicine company. During the year we continued to develop our first PET facility at Macquarie University Hospital. We furthered our progress towards Technegas approval into the United States market and we diversified our offering by expanding into the provision of clinical medical imaging.

The combined sales of the Company's key products TechnegasPlus generators ("Generators") and Patient Administration Sets ("PAS"), increased from \$10.88m to \$11.09m or 2%, a modest increase but favourable given the global molybdenum shortage which dampened demand for all nuclear medicine products. Molybdenum is used to make Technetium⁹⁹ which is an essential component of Technegas.

Pleasingly, the Company generated a record profit after tax of \$2,044,490 (2008: \$1,705,260). The result included certain non-recurring revenues and costs relating to a case against Clinquest Inc. Clinquest Inc was engaged as the Company's adviser, to obtain approval to sell Technegas in the United States from 2000 to 2007. The parties settled their arbitration in December 2009 with a favourable US\$1.80m outcome for Cyclopharm. After accounting for legal and other costs and impairment write-downs of \$0.80m and \$0.69m respectively, Cyclopharm recorded a net gain before tax of \$0.52m. Although the compensation seems disproportionate to the costs expended and time forgone, your Directors are pleased that this disappointing saga in the Company's history is over.

The Molecular Imaging business did not contribute revenue during 2009. Equipment costs of \$2.77m were capitalised during the year.

The Directors are encouraged by the strong underlying performance of the Company's businesses in 2009 and the progress made in delivering on our business plan for future growth.

Operating review

Technegas

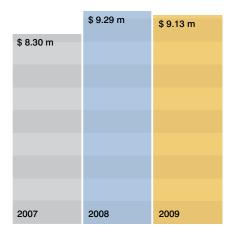
Technegas is a lung imaging device used primarily to diagnose the presence of blood clots in the lungs known as Pulmonary Emboli (PE). For the last 20 years, over 2,400,000 patients have benefited from the Technegas system. Your directors are pleased with the level of sales given the two major challenges faced in 2009. Firstly, we continued to experience growing competition from Computed Tomography Pulmonary Angiogram ("CTPA") and secondly, a global molybdenum shortage dampened demand for all nuclear medicine products. In spite of these hurdles Technegas has demonstrated its resilience and has once again produced strong sales and cash flows.

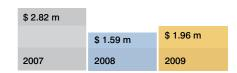
Continued

Revenue Composition

Overall sales revenue of \$11.09 million from the Company's key products, Generators and PAS were comparable with the preceding year (2008: \$10.88 million). PAS or consumable revenue declined 2% to \$9.13 million (163,250 units) for the current period compared to that of the previous year (2008: \$9.29 million or 167,650 units). Sales margins were consistent with the prior year.

We recorded 57 Generator sales in 2009, an improvement on the prior year (2008: 44). Sales were consistent across regions. Sales margins improved as the mix of generators shifted to favour more TechnegasPlus generators (which yield higher margins) over refurbished Technegas Classic machines.





Group, PAS Revenue

Group, Technegas and Other

Europe

Sales revenue decreased 2% on the same time last year despite higher Generator sales. 24 Generators were sold in 2009 compared with 22 in the prior year. Revenues from PAS sales were 5% lower than 2008 due to a 9% decrease in volumes offset by a 4% increase in the average PAS price. Our strategy to focus on higher margin PAS sales was successful and resulted in satisfactory profit margins.

North America

North America continued to grow its market share with total revenues from Technegas related products increasing by 7%. Generator revenues were 20% higher than 2008 while PAS revenues experienced a more modest growth of 4%. We have been pleased with the success of Technegas in Canada as this is the 6th year of consecutive growth in PAS unit sales. Canada is now Technegas's third largest market and a strong indicator for anticipated take up rates in the US, should approval to sell Technegas be obtained from the FDA.

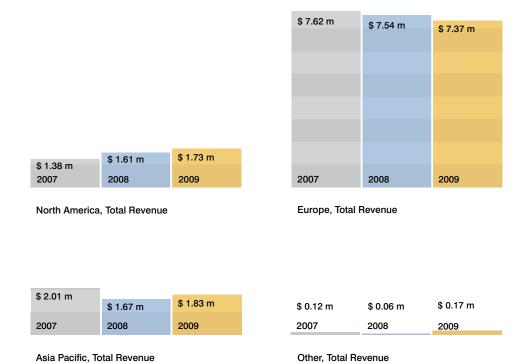


Continued

Regional Review continued

Asia Pacific

Revenues in the Asia Pacific region were 10% higher than 2008. In Australia, where Technegas enjoys a very high market share total revenues grew by 11%. In Asia, the contribution of 5 generator sales (2008: 1) drove the increase in revenues of 64% over the prior year. We expect Australia to maintain its market share in spite of growing competition from CTPA and for future sales growth to occur in markets such as South Korea, Japan and China.



Continued

Molecular Imaging

In the Company's listing Prospectus the strategy to establish a new revenue stream for the Company, in the form of the Molecular Imaging division was outlined. The premise for the new division was the growth in the incidence of Australians affected by cancer (1 in 3 males and 1 in 4 females before the age of 75) and the impact PET (Positron Emission Tomography) imaging was having in Europe and the United States on cancer sufferers. PET is clinically proven to better identify the location and extent of certain active cancer cells in the body and to assist physicians to refine the course of resection or therapy. The Directors' maintain their vision to establish PET Facilities in major Australian capital cities which will supply PET radiopharmaceuticals to hospitals for use in PET scans.

Our first Molecular Imaging facility will be based at Macquarie University Hospital (MUH). MUH's 183 bed facility supporting 12 operating theatres is designed to be a clinical centre of excellence in oncology and neurology. It will be Australia's first privately owned, campus-based university hospital and will combine academic medicine with group practice. As Australia's newest university hospital, MUH will support the advancement of future surgeons and leaders of the medical profession.

Adjacent to the hospital is the Macquarie University Clinic. The clinic building will house 18 specialist departments servicing over 100 specialists. Also located in the clinic building is the Australian School of Advanced Medicine. The school has brought together a group of world class clinicians, surgeons, researchers and medical educators to create innovative training programs unique to Australia.

The Company's PET Facility at MUH is the most technologically advanced cyclotron facility in Australia. The facility is scheduled to be commissioned during the first quarter of 2010 with the first commercial radioisotopes scheduled for production in the second quarter of 2010. PET radiopharmaceuticals will be supplied on-site to Macquarie Medical Imaging and other hospitals predominately located in New South Wales. Other revenue streams generated from the PET radiopharmaceutical production facility include opportunities for Phase III clinical trials and pharmaceutical drug development.

Macquarie Medical Imaging

Expanding from our strategic base at MUH, your Company formed a joint venture with Alfred Health Solutions to provide all imaging services on-site at the hospital. The new venture named Macquarie Medical Imaging ("MMI") represents a rare strategic opportunity to provide a fully aligned and integrated diagnostic, therapeutic and research platform. The new venture will offer a range of diagnostic radiology, interventional radiology, nuclear medicine and molecular imaging services for inpatient and outpatients.

The combination of state of the art imaging equipment, a GE cyclotron located on the grounds of MUH, leading surgeons, clinicians and academics will ensure that MMI will become the leading centre of imaging excellence. MMI is expected to be operational in the first half of 2010.



Continued

New Drug Application to sell Technegas in the USA

Over half of the world's nuclear medicine departments are located in the United States. Although, not all nuclear medicine departments perform lung imaging, the significance of this market for Technegas is undeniable. It has been a strategy of the Company to obtain approval to sell Technegas for over 10 years.

During the year, Cyclopharm settled its arbitration with Clinquest Inc, the Company's previous advisor engaged to gain access to sell Technegas in the US market from 2000 to 2007.

Certus International (Certus), were engaged to take over the role as the Company's adviser in 2008. In December 2008, we submitted a New Drug Application ("NDA") to the United States Food and Drug Administration ("FDA"). Based on the FDA's feedback, Certus have developed and submitted a Special Protocol Assessment ("SPA") to the FDA which includes the requirement to conduct a Phase III clinical trial. A response has been received from the agency requiring modifications to our protocol design. The Agency provided several recommendations and comments that will assist us toward developing a protocol that will ensure success. The US remains the largest untapped market for Technegas and your Directors will continue to sensibly pursue entry into this market.

Continued

Outlook

In 2010, your Directors expect growth in Technegas revenues to result from targeted marketing campaigns in Japan, Russia and South America. We forecast a change in the mix of Technegas products. We anticipate more generators (lower margins) relative to PAS box sales and therefore lower profit margins. Your directors expect revenues from the PET Facility at the MUH to ramp up throughout the year following commencement in the second quarter of 2010. We expect operating costs to be lower than 2009 due to the absence of one-off legal costs but expect additional expenses for items such as rent and labour relating to the Molecular Imaging division. Depreciation and finance costs are also expected to be higher following commissioning of the Molecular Imaging division. The Director's maintain their view that the PET facility is a major investment that will yield significant long term returns for the Company but recognise that the interim working capital shortfall will require funding from the Technegas business.

Although negotiations continue, we expect to make an investment into MMI during the year to part-fund the working capital requirements of the business during its preliminary stages. Our estimates indicate the venture will generate a substantial return on investment in subsequent years.

I want to express my gratitude to my staff and management team, and our trading partners. I also take this opportunity to note my appreciation to the Chairman, Mr Vanda Gould, and my fellow Directors Mr John Sharman and Mr David Heaney.

Lastly I want to thank you our Shareholders for your continued support and patience. The investments we have made over the past years are now beginning to bear fruit. I believe that 2010 is destined to be an exciting year for the Company and I look forward to sharing with you the milestones we will achieve this year as we move closer to becoming Australia's leading nuclear medicine company.

James McBrayer

Managing Director and CEO

Janes SMCBreyes

Sydney, 11 March 2010



The Directors of Cyclopharm submit their report for the year ended 31 December 2009.

Directors

The names and details of the Company's Directors in office during the financial year and until the date of this report are as follows. Directors were in office for this entire year unless otherwise stated.

Names, qualifications, experience and special responsibilities



Mr V R Gould – Non Executive Chairman M Com. FCA. FCPA. B Com

Mr Gould has been a member of the Board since 21 November 2005. He is currently the Group Non-Executive Chairman appointed 1 March 2007 and also serves as Chairman of the Audit, Board Nominations, and Remuneration Committee of the Group.

Mr Gould has broad business experience having practiced as a chartered accountant for more than 30 years. As founding Chairman in 1984 of CVC Limited (listed on the ASX) he has overseen investments in several companies involved in the health services/medical industries including Cyclopharm. He is also chairman of Vita Life Sciences Limited (listed on the ASX) and several other private and public companies and educational establishments.

Mr Gould lives in Sydney and is 61 years old.



Mr J M McBrayer – Managing Director and CEO BSPharm, GDM, FAICD, AIM

Mr McBrayer has been a member of the Board since 3 June 2008 at which time he accepted the role of Managing Director. Mr McBrayer serves as a member of the Board Nominations Committee.

Mr McBrayer has more than 20 years experience in nuclear medicine and is a trained Nuclear Pharmacist. Mr McBrayer held the role of Managing Director at Lipa Pharmaceuticals, Australia's largest contract manufacturer of over-the-counter products and senior management positions with Brambles Cleanaway business and Syncor, the world's largest radioactive diagnostic and therapeutic pharmaceutical provider.

Mr McBrayer lives in Sydney and is 44 years old.



Mr D J Heaney - Non Executive Director (Independent)

Mr Heaney was appointed to the Cyclopharm Board on 20 November 2007. David serves as a member of the Audit, Remuneration and Board Nominations Committees.

Mr Heaney is currently an executive director of Thompson Partners Pty Ltd and a non-executive director of Colorpak Limited (since 24 January 2004) and Dromana Estate Limited (since 10 July 2009). Mr Heaney also served as a director of and Mariner Financial Limited between 27 May 2005 and 12 May 2009.

Mr Heaney has more than 40 years experience in all aspects of wholesale banking and finance, gained in senior management roles with The National Australia Bank Limited and subsidiary companies in both Australia and the USA.

Mr Heaney lives in Melbourne and is 65 years old.

Continued



Mr J S Sharman – Executive Director M.App.Fin, CA, B Ec

Mr Sharman has been a member of the Board since 21 November 2005. Mr Sharman has been involved with the Cyclopharm Group since early 2004 and resigned from his role as Managing Director of Cyclopharm on 3 June 2008. Mr Sharman serves as a member of the Board Nominations Committees.

Mr Sharman has over 15 years experience in company management, private equity, investment banking and corporate finance. He has extensive experience in capital raisings, negotiation of key agreements, recovery and commercial strategies for performing and non-performing companies in all stages of company development. Mr Sharman is also a Non-Executive Director of Vita Life Sciences Limited (listed on the ASX).

Mr Sharman lives in Melbourne and is 43 years old.

Mr H G Townsing – Non Executive Director (resigned 27 February 2009) Dip Val

Mr Townsing was appointed to the Cyclopharm Board on 22 November 2005 and resigned on 27 February 2009. Mr Townsing served as a member of the Board Nominations and Remuneration Committee.

Mr Townsing has more than 20 years experience in corporate finance and private equity. He was a director of Vita Life Sciences Limited from 1985 to 1992 and was reappointed a director in 2004 and resigned in February 2009.

Mr Townsing lives in Melbourne and is 54 years old.



Continued

Interests in the shares of the Company and related bodies corporate

The movement during the reporting period in the number of ordinary Cyclopharm shares (no options are on issue) held directly, indirectly or beneficially, by Directors and key management personnel, including their personally-related entities is as follows:

	Interest	31 December 2008	Granted or lapsed under long term incentive schemes	Ceased to control	On market purchases	On market sales	31 December 2009
Directors							
Mr V R Gould*	NBI	33,072,904	_	(30,224,812)	_	_	2,848,092
Mr D J Heaney	NBI	211,704	_	_	50,000	_	261,704
Mr J S McBrayer	BI	1,559,090	_	_	_	_	1,559,090
Mr J S Sharman	BI	2,494,755	(500,000)	_	_	(500,000)	1,494,755
Mr J S Sharman	NBI	182,905	_	_	_	_	182,905
Mr H G Townsing**	NBI	12,411,993	_	_	_	_	12,411,993
Key Management							
Personnel							
Prof N Morcos	BI	1,058,297	_	_	_	_	1,058,297
Mr C Buttigieg	BI	100,000	(100,000)	_	_	_	_
Mr C Buttigieg	NBI	100,000	_	_	_	_	100,000
Ms L Mc Lauchlin	BI	100,000	(100,000)	_	_	_	_
Mr Bjorn Altman	BI	100,000	(100,000)	_	_	_	_

NBI: Non beneficial interests

Dividends

No dividends were declared or paid during the financial year. Shareholders approved the Dividend Reinvestment Plan at the Annual General Meeting held on 1 May 2009.

The balance of franking credit available for future dividend payments is nil.

On Market Buy-Back

The Company has not initiated an on market buy-back.

Principal Activities

During the year the principal continuing activities of the consolidated entity consisted of the manufacture and sale of medical equipment and radiopharmaceuticals, including associated research and development.

Operating and Financial Review

Operating Results for the Year

For the financial year the economic entity recorded a consolidated profit after tax attributable to members of \$2,044,490 (2008: \$1,705,260).

BI: Beneficial interest

^{*}Mr Gould is Chairman of CVC Limited, a company which via a wholly owned subsidiary controls the voting rights of certain shares in the company.

During the year Mr Gould assessed that he did not contol the voting rights of those shares and consequently made appropriate disclosures to the ASX to record that he ceased to control those shares.

^{**}Mr Townsing resigned on 27 February 2009, and the closing balance of his related interests reflects the Final Director's Interest Notice lodged with the ASX on 3 March 2009

Continued

Significant Changes in State of Affairs

During the year there was no significant change in the state of affairs of the consolidated entity other than that referred to in the financial statements. During the year in review, property, plant and equipment increased to \$5,052,951 (2008: \$2,725,834) due primarily to the development of our PET nuclear pharmacy at MUPH. An impairment write-down of \$691,705 following the settlement with Clinquest Inc, the Company's former adviser to obtain approval to sell Technegas in the USA was the primary basis for the decrease in intangibles to \$2,412,667 (2008: \$2,793,853). At 31 December 2009, our borrowings of \$2,733,250 were unchanged (2008: \$2,733,250).

Shares issued during the year

No shares were issued during the year.

Significant Events after Balance Date

Banking Facilities

In February 2010, the Company renewed its \$5.1m Multi Option Facility with the National Australia Bank for a period to 31 March 2011. At balance date, \$1.38m was drawn on this facility which has been recorded as a current liability.

Likely Developments and Future Results

New Business - Molecular Imaging

Commissioning and production of PET radiopharmaceuticals from our first PET Nuclear pharmacy is expected in the first quarter of 2010 at MUPH in North Ryde, NSW with commercial production expected to commence in the second quarter of 2010.

Environmental Regulations

Cyclopet Pty Limited, a member of the consolidated group's operations is subject to significant environmental regulations under the Radiation Control Act, 1990 by the Department of Environment, Climate Change and Water. The Board believe that the consolidated group has adequate systems in place for the management of its environmental requirements as they apply to the consolidated group.

Retirement, Election and Continuation in Office of Directors

In accordance with the Company's Constitution all Directors have been elected by members at the Annual General Meeting (AGM) with the exception of Mr McBrayer. Mr McBrayer was appointed as Managing Director on 3 June 2008 and under the Constitution is exempt from election by members. Mr Townsing's resignation from the Board of Cyclopharm was announced on 25 February 2009.



Continued

Indemnification and Insurance of Officers

In accordance with clause 49.1 of Cyclopharm's constitution and section 199A of the Corporations Act 2001 the Company has resolved to indemnify its Directors and officers for a liability to a third party provided that:

- 1. the liability does not arise from conduct involving a lack of good faith; or
- 2. the liability is for costs and expenses incurred by the director or officer in defending proceedings save as not permitted by law.

During or since the financial year, the Company has paid premiums in respect of a contract insuring all the Directors against legal costs incurred in defending proceedings for conduct involving:

- a) a wilful breach of duty; or
- b) a contravention of sections 182 or 183 of the Corporations Act 2001, as permitted by section 199B of the Corporations Act 2001.

The total amount of insurance contract premiums paid for the year ending 31 December 2010 are \$16,459 (For the year ending 31 December 2009 \$28,557).

The Officers of the Company covered by the insurance policy include the Directors, the Company Secretary and Executive Officers. The indemnification of the Directors and officers will extend for a period of at least 6 years in relation to events taking place during their tenure (unless the Corporations Act 2001 otherwise precludes this time frame of protection.)

The liabilities insured include costs and expenses that may be brought against the Officers in their capacity as Officers of the Company that may be incurred in defending civil or criminal proceedings that may be brought against the Officers of the Company or a controlled entity.

Auditor's Independence Declaration

A copy of the Auditor's Independence Declaration as required under section 307C of the Corporations Act 2001 is set out on page 23.

Fees of \$12,781 (2008: \$20,917) have been paid for share registry services and fees of \$12,730 (2008: \$8,500) for taxation services to an associate of Russell Bedford NSW for the year ended 31 December 2009 for non-audit related services.

The Company has not otherwise, during or since the financial year, indemnified or agreed to indemnify an auditor of the Company or any related body corporate.

Remuneration Report

The Remuneration Report outlines the director and executive remuneration arrangements of the Company and the group in accordance with the requirements of the Corporations Act 2001 and its Regulations. It also provides the remuneration disclosures required by paragraphs Aus 25.4 to Aus 25.7.2 of AASB 124 Related Party Disclosures, which have been transferred to the Remuneration Report in accordance with Corporations Regulation 2M.6.04. For the purposes of this report Key Management Personnel of the group are defined as those persons having authority and responsibility for planning, directing and controlling the major activities of the Company and the group, directly or indirectly, including any director (whether executive or otherwise) of the parent Company, and includes the five executives in the parent and the group receiving the highest remuneration.

For the purposes of this report, the term 'executive' encompasses the Chief Executive, senior executives, general managers and secretaries of the parent and the group.

The remuneration disclosures set out on pages 17 to 18 have been audited.

Continued

Remuneration Report continued

		Short-term employee benefits				Post employment benefits		Performance related
	Salary & Fees	Superannuation	Cash Bonus	Non-monetary benefits	Superannuation	Share- based payment		
2009 Consolidated	\$	\$	\$	\$	\$	\$	\$	%
Directors								
Vanda Gould Non-Executive Director	40,000	_	_	_	_	_	40,000	0%
David Heaney Non-Executive Director	30,000	_	_	_	_	_	30,000	0%
Executive Directors								
James McBrayer Managing Director	275,000	28,163	37,700	_	_	22,750	363,613	17%
John Sharman ¹ Executive Director	75,688	_	_	_	_	10,333	86,021	12%
Total Directors Compensation	420,688	28,163	37,700	_	_	33,083	519,634	14%

During the year payments of \$75,688 (2008: \$83,160) were made to VA Consulting Pty Ltd (an entity controlled by Mr Sharman).
 Of this amount, payments of \$60,688 were for his role as litigation case manager and \$15,000 for his role as an executive director.

		Short-term emplo benefits	yee		Post employment benefits		Total	Performance related
	Salary & Fees	Superannuation	Cash Bonus	Non-monetary benefits	Superannuation	Share- based payment		
2009 Consolidated	\$	\$	\$	\$	\$	\$	\$	%
Key Management Personnel								
Nabil Morcos Chief Operating Officer	181,448	18,130	20,000	_	_	41,000	260,578	23%
Gary Somerville Quality and Regulatory Manager	114,011	10,711	5,000	_	_	_	129,722	4%
Graham Phillips Finance Manager	101,595	10,043	10,000	_	_	_	121,638	8%
Charles Buttigieg Sales and Marketing Manager, Australia	122,800	8,948	5,000	_	_	_	136,748	4%
Bjorn Altmann General Manager Europe	185,409	_	35,316	_	_	_	220,725	16%
Lynn McLauchlin General Manager Canada	143,716	_	22,189	_	_	_	165,905	13%
Total Key Management Personnel's Compensation	848,979	47,832	97,505	_	_	41,000	1,035,316	13%
Total Compensation	1,269,667	75,995	135,205	_	_	74,083	1,554,950	13%



Continued

Remuneration Report continued

		Short-term emplo- benefits	yee		Post employment benefits		Total	Performance related
	Salary & Fees	Superannuation	Cash Bonus	Non-monetary benefits	Superannuation	Share- based payment		
2008 Consolidated	\$	\$	\$	\$	\$	\$	\$	%
Directors								
Vanda Gould Non-Executive Director	35,000	_	_	_	_	_	35,000	0%
David Heaney Non-Executive Director	22,500	_	_	_	_	_	22,500	0%
Bernard Salin ¹ Non-Executive Director	_	_	_	_	_	_	_	0%
John Sharman ² Non-Executive Director	15,000	_	_	_	_	_	15,000	0%
Henry Townsing ³ Non-Executive Director	14,325	_	_	_	675	_	15,000	0%
Executive Directors								
James McBrayer ⁴ Managing Director	139,144	12,523	50,000	_	_	7,563	209,230	28%
John Sharman ² Managing Director	83,160	_	_	_	_	54,560	137,720	40%
Total Directors Compensation	309,129	12,523	50,000		675	62,123	434,450	26%

		Short-term emplo benefits	yee		Post employment benefits		Total	Performance related
	Salary & Fees	Superannuation	Cash Bonus	Non-monetary benefits	Superannuation	Share- based payment		
2008 Consolidated	\$	\$	\$	\$	\$	\$	\$	%
Key Management Personnel								
Nabil Morcos Chief Operating Officer	170,775	15,370	50,000	_	_	_	236,145	21%
Gary Somerville Quality and Regulatory Manager	107,305	9,657	5,000	_	_	_	121,962	4%
Graham Phillips Finance Manager	95,619	8,606	10,000	_	_	_	114,225	9%
Charles Buttigieg Sales and Marketing Manager, Australia	117,918	7,999	5,000	_	_	_	130,917	4%
Bjorn Altmann General Manager Europe	172,771	_	34,554	_	_	_	207,325	17%
Lynn McLauchlin General Manager Canada	128,707	_	30,077	_	_	3,950	162,734	21%
Total Key Management Personnel's Compensation	793,095	41,632	134,631	_	_	3,950	973,308	14%
Total Compensation	1,102,224	54,155	184,631	_	675	66,073	1,407,758	18%

Dr Salin's resignation was announced on 25 January 2008.
 Mr Sharman resigned as Managing Director on 3 June 2008 and was appointed as a non-executive director.
 Mr Townsing resigned on 27 February 2009.
 Mr McBrayer was appointed Managing Director on 3 June 2008.
 A bonus of \$50,000 was accrued however \$37,700 was paid to Mr McBrayer for his performance in 2008.

Continued

Remuneration Report continued

Remuneration committee

The Remuneration Committee currently comprises Mr Gould, Chairman of the Remuneration Committee and Mr Heaney

The Remuneration Committee is responsible for:

- reviewing and approving the remuneration of Directors and other senior executives; and
- · reviewing the remuneration policies of the Company generally.

Remuneration philosophy

The performance of the Company depends upon the quality of its Directors and executives. To prosper, the Company must attract, motivate and retain highly skilled Directors and executives.

To this end, the Company embodies the following principles in its remuneration framework:

- provide competitive rewards to attract high calibre executives;
- link executive rewards to shareholder value;
- have a significant portion of executive remuneration 'at risk'; and
- · establish appropriate, demanding performance hurdles for variable executive remuneration.

Remuneration structure

In accordance with best practice corporate governance, the structure of non-executive director and executive remuneration is separate and distinct.

Non-executive director remuneration

Objective

The Board seeks to set aggregate remuneration at a level that provides the Company with the ability to attract and retain Directors of the highest calibre, whilst incurring a cost that is acceptable to Shareholders.

Structure

The Constitution and the ASX Listing Rules specify that the aggregate remuneration of non-executive Directors shall be determined from time to time by a general meeting. The latest determination was at the Annual General Meeting held in March 2007 when Shareholders approved an aggregate remuneration of \$100,000 per year.

The amount of aggregate remuneration sought to be approved by Shareholders and the fee structure is reviewed annually. The Board considers advice from external consultants as well as the fees paid to non-executive Directors of comparable companies when undertaking the annual review process.

Each director receives a fee as set out in the Director and Executive Remuneration Table for being a director of the Company. Directors' fees cover all main Board activities and the membership of committees. There are no additional fees for committee membership. These fees exclude any additional 'fee for service' based on arrangements with the Company, which may be agreed from time to time. Agreed out of pocket expenses are payable in addition to Directors' fees. There is no retirement or other long service benefits that accrue upon appointment to the Board. Retiring non-executive Directors are not currently entitled to receive a retirement allowance.



Continued

Remuneration Report continued

Executive remuneration

Objective

The Company aims to reward executives with a level and mix of remuneration commensurate with their position and responsibilities within the Company so as to:

- reward executives for Company, business unit and individual performance against targets set by reference to appropriate benchmarks;
- align the interests of executives with those of Shareholders; and
- ensure total remuneration is competitive by market standards.

In determining the level and make-up of executive remuneration, the Remuneration Committee engages external consultants as needed to provide independent advice.

The Remuneration Committee has entered into a detailed contract of employment with the Managing Director and a standard contract with other executives. Details of these contracts are provided below.

Remuneration consists of the following key elements:

- Fixed remuneration (base salary, superannuation and non-monetary benefits)
- Variable remuneration
 - short term incentive (STI); and
 - long term incentive (LTI)

The proportion of fixed remuneration and variable remuneration (potential short term and long term incentives) for each executive is set out in the Director and Executive Remuneration Table.

Fixed Remuneration

Objective

Fixed remuneration is reviewed annually by the Remuneration Committee. The process consists of a review of Company, business unit and individual performance, relevant comparative remuneration in the market and internally and, where appropriate, external advice on policies and practices. As noted above, the Committee has access to external advice independent of management.

Structure

Executives are given the opportunity to receive their fixed (primary) remuneration in a variety of forms including cash and fringe benefits. It is intended that the manner of payment chosen will be optimal for the recipient without creating undue cost for the Group. All forms of executive remuneration are detailed in the Remuneration Report.

Variable remuneration - Short Term Incentive

The objective of the STI is to link the achievement of the Group's operational targets with remuneration received by the executives charged with meeting those targets. The total potential STI available is set at a level so as to provide sufficient incentive to the executive to achieve the operational targets and such that the cost to the Group is reasonable in the circumstances.

Actual STI payments granted to each executive depends on the extent to which specific targets set at the beginning of the year are met. The targets consist of a number of Key Performance Indicators (KPI's) covering both financial and non-financial, corporate and individual measures of performance. Typically included measures are sales, net profit after tax, customer service, risk management and leadership/team contribution. These measures were chosen as they represent the key drivers for short term success of the business and provide a framework for long term value.

The Group has predetermined benchmarks that must be met in order to trigger payments under the STI scheme. On an annual basis, after consideration of performance against KPI's, the Remuneration Committee, in line with their responsibilities, determine the amount, if any,

Continued

Remuneration Report continued

of the short term incentive to be paid to each executive. This process usually occurs within 3 months of reporting date.

The aggregate of annual STI payments available for executives across the Group is subject to the approval of the Remuneration Committee. Payments are delivered as a cash bonus in the following reporting period. Participation in the Short Term Incentive Plan is at the Directors discretion.

Variable remuneration - Long Term Incentive

Long Term incentives are delivered under the Long Term Incentive Plan (LTIP), which is designed to reward sustainable, long-term performance in a transparent manner. Under the LTIP, individuals are granted LTIP shares, which have a two or three year performance period (Term). The number of LTIP Shares is determined by the Board. The number of LTIP shares that an individual will be entitled to at the end of the Term will depend on the extent to which the Hurdle has been met. Performance Hurdles are determined by the Board to align individual performance with the Company's performance.

At the Annual General Meeting held on 8 May 2007, Shareholders approved the Company's Long Term Incentive Plan ("Plan").

The purpose of the Plan is to encourage employees, Directors and officers to share in the ownership of the Company and therefore retain and motivate senior executives to drive performance at both the individual and corporate level. Performance hurdles have been determined by the Board to align individual performance with the Company's key success factors.

Employment contracts

Managing Director

The Managing Director, Mr McBrayer, is employed under a rolling contract. Mr McBrayer's current contract was executed on 13 May 2008. Under the terms of the present contract:

- Mr McBrayer receives fixed remuneration of \$300,000 (including superannuation) per annum effective 1 January 2009.
- Each year from 1 January, on 31 December Mr McBrayer may be entitled to receive additional amounts up to a maximum of \$50,000 based on achieving certain benchmarks and targets.
- Mr McBrayer may resign from his position and thus terminate this contract by giving 6 months written notice unless a mutually agreeable date can be agreed upon.
- The Company may terminate this employment agreement by providing 6 months written notice or providing payment in lieu of the notice period.
- The Company may terminate the contract at any time without notice if serious misconduct has occurred. Where termination with cause occurs the Managing Director's is only entitled to that portion of remuneration that is fixed, and only up to the date of termination.
- On 3 June 2008, two strictly limited recourse loans were made to Mr McBrayer under the Company's LTIP. The first loan was to enable the purchase of 700,000 shares for a period of 2 years at the price of 25 cents per share. The second loan was to enable the purchase of 700,000 shares for a period of 4 years at the price of 35 cents per share.

Other Executives (standard contracts)

All executives have rolling contracts. The Company may terminate the executive's employment agreement by providing depending on the individuals contract between 1 to 3 months written notice or providing payment in lieu of the notice period. Where termination with cause occurs the executive is only entitled to that portion of remuneration that is fixed, and only up to the date of termination.



Continued

Directors' Meetings

The number of meetings of Directors (including meetings of committees of Directors) held during the year and the numbers of meetings attended by each director were as follows:

Director	Cyclopharm Board Meetings		Audit Committee Meetings		Board Nomination Committee		Remuneration Committee Meetings	
	Held by members	Attended	Held by members	Attended	Held by members	Attended	Held by members	Attended
Mr V R Gould	10	8	3	3	1	1	2	2
Mr J S Sharman	10	9	_	_	1	1	_	_
Mr D J Heaney	10	10	3	3	1	1	2	2
Mr H G Townsing	1	1	_	_	1	1	_	_
Mr J M McBrayer	10	10	_	_	_	_	_	_

Proceedings on Behalf of the Company

No person has applied to the Court under section 237 of the Corporations Act 2001 for leave to bring proceedings on behalf of the Company, or to intervene in any proceedings to which the Company is a party, for the purpose of taking responsibility on behalf of the Company for all or part of those proceedings.

No proceedings have been brought or intervened in on behalf of the Company with leave of the Court under section 237 of the Corporations Act 2001.

This report is made and signed in accordance with a resolution of the Directors:

James McBrayer

Managing Director and CEO

Janes SMCBreyes

Sydney, 11 March 2010



Russell Bedford

New South Wales

Level 42, Suncorp Place 259 George Street Sydney NSW 2000 Australia

T: **+61 2 9032 3050** F: +61 2 9032 3058

E: mail@russellbedfordnsw.com.au W: www.russellbedford.com

AUDITORS INDEPENDENCE DECLARATION UNDER SECTION 307C OF THE CORPORATIONS ACT 2001

TO THE DIRECTORS OF CYCLOPHARM LIMITED

I declare that, to the best of my knowledge and belief, during the year ended 31 December 2009 there have been:

- no contraventions of the auditor independence requirements as set out in the Corporations Act 2001 in relation to the audit; and
- no contraventions of any applicable code of professional conduct in relation to the audit.

RUSSELL BEDFORD NSW

GREGORY C RALPH, M.Com., F.C.A. Partner

Sydney, 11 March 2010



The Directors of Cyclopharm are responsible for the corporate governance of the Cyclopharm Group ("Cyclopharm" or the "Company"). The Board guides and monitors the business and affairs of the Company on behalf of the Shareholders by whom they are elected and to whom they are accountable.

The Company's main corporate governance practices are applicable to all subsidiaries and are summarised below.

1 Compliance with ASX best practice recommendations

The ASX Listing Rules require a statement in a listed Company's Annual Report which discloses the extent to which the ASX 27 best practice recommendations have been followed in the reporting period. As a listed Company, Cyclopharm must identify those recommendations which have not been followed and provide reasons for non-compliance.

This Statement sets out in detail the Company's compliance with the ASX Corporate Governance Council's best practice recommendations.

The Company considers that practices comply with 26 of the ASX best practice recommendations as at 31 December 2009. The Company considers that its recommendations comply with the best practice recommendations, other than recommendation 4.2 an explanation for the departure is provided in this statement in section 3(a). A checklist summarising this is set out in section 8 of this Statement.

2 The Board of Directors

(a) Membership

The Board has a range of relevant financial and other skills, experience and expertise to meet its objectives. The current Board composition, including details of director backgrounds is contained within the Directors Report.

ASX Recommendation 2.6 (refer to best practice summary)

The Company's Constitution requires a minimum of 3 Directors and a maximum of 9 Directors. As at 31 December 2009, there were two non-executive Directors and two executive director. The Chairman, Mr Gould, is a non-executive director. The Board announced Mr Townsing's resignation from the Board on 27 February 2009.

The terms and conditions of appointment and retirement of Directors are set out in the Company's Constitution. The Board believes that its membership should have enough Directors to serve on various committees of the Board without overburdening the Directors or making it difficult for them to fully discharge their responsibilities.

(b) Board role and responsibilities

The Board is responsible to Shareholders and investors for the Group's overall corporate governance.

The Board has established and approved a Board Charter. Under this Charter the Board is responsible for:

- Considering and approving the corporate strategies proposed by the Managing Director and monitoring their implementation;
- Approving, overseeing and monitoring financial and other reporting to Shareholders, investors, employees and other stakeholders of the Company;
- Ensuring that the Company has the appropriate human, financial and physical resources to execute its strategies;
- Appointing and monitoring the performance of, and removing the Managing Director;
- Ratifying the appointment, and where appropriate, the removal of the Chief Financial Officer (or equivalent) and / or Company Secretary;

Continued

- Reviewing the effectiveness of the Company's policies and procedures regarding risk management, including internal controls and accounting systems; and
- Ensuring appropriate governance structures are in place including standards of ethical behaviour and a culture of corporate and social responsibility.

ASX Recommendations 1.1, 2.6 (refer to best practice summary)

(c) Chairman

The Chairman, satisfies the requirements for an Independent Chairman under ASX Recommendations 2.1 and 2.2 as Mr Gould is a non-executive, and has approximately 1.7% of the Shares (Recommendations permit 5%). Mr Gould is the Chairman of CVC Limited, whose subsidiary Stinoc Pty Limited controls 17.8% of the Shares of Cyclopharm. Mr Gould has advised the Board that under the Corporations Act tests he does not control these Shares and therefore has not disclosed them as part of his director's interest. However, given Mr Gould's role as Chairman of CVC Limited and Cyclopharm Limited, Cyclopharm's Board has considered this matter and decided, Mr Gould abstaining from expressing a view, that the Mr Gould's role at CVC Limited does not effect the operation of the Company and that so long as Mr Gould continues to act as he has since his appointment to the Boards of various entities making up the Cyclopharm Group, there is no reason to treat his actions as otherwise than that of an independent, non executive.

The Chairman is elected by the full Board of Directors and is responsible for:

- Leadership of the Board;
- The efficient organisation and conduct of the Board's functions;
- The promotion of constructive and respectful relations between Board members and between the Board and management;
- Contributing to the briefing of Directors in relation to issues arising at Board meetings;
- Facilitating the effective contribution of all Directors; and
- Committing the time necessary to effectively discharge the role of the Chairman.

ASX Recommendation 2.3 (refer to best practice summary)

(d) Independent Directors

The Company recognises that independent Directors are important in assuring Shareholders that the Board is properly fulfilling its role and is diligent in holding senior management accountable for its performance. The Board assesses each of the Directors against specific criteria to decide whether they are in a position to exercise independent judgement.

Directors are considered to be independent if they are independent of management and free from any business or other relationship that could materially interfere with, the exercise of their unfettered and independent judgement. Materiality is assessed on a case-by-case basis by reference to each director's individual circumstances rather than general materiality thresholds.

In assessing independence, the Board considers whether the director has a business or other relationship with the Company, directly or as a partner, shareholder or officer of a Company or other entity that has an interest or a business relationship with the Company or another Cyclopharm group member.

Mr Heaney, Mr Gould and Mr Sharman meet the Recommendations' various tests of independence. Therefore there is a majority of independent non-executive Directors and independent Directors on the Board.

ASX Recommendation 2.1, 2.6 (refer to best practice summary)



Continued

(e) Avoidance of conflicts of interest by a director

In accordance with the Corporations Act and the Company's Constitution, Directors must keep the Board advised of any interest that could potentially conflict with those of the Company.

In the event that a conflict of interest may arise, involved Directors must withdraw from all deliberations concerning the matter. They are not permitted to exercise any influence over other Board members further when that matter is being considered the Director may not vote on that matter, in accordance with the Corporations Act.

(f) Board Meetings

The Board regularly monitors the operational and financial performance of the Company and the economic entity against budget and other key financial risks. Appropriate risk management strategies are developed to mitigate all identified risks of the business.

The number of times the Board has formerly met and the number of meetings attended by Directors during the financial year are reported in the Directors' Report. The Board Charter dictates that the Board will hold 10 scheduled meetings each year and, other meetings may be held at short notice as required.

(g) Review of Board Performance

The process for conducting the Board's annual performance review was agreed by the Board and was performed by the Chairman of the Board. Matters covered in the annual performance review include:

- The Board's contribution to developing strategy and policy;
- Interaction between the Board and management, and between Board members;
- The Board's processes to monitor business performance and compliance, control risk and evaluate Management;
- · Board composition and structure; and
- The operation of the Board, including the conduct of Board meetings, Board Committee meetings and group behaviours.

ASX Recommendation 2.5 (refer to best practice summary)

(h) Nomination and appointment of new Directors

Recommendations for nominations of new Directors are made by the Board Nominations Committee and considered by the Board in full. All current members of the Board are members of the Board Nominations Committee and Mr Gould is Chairman of the Committee. Board membership is reviewed annually by the Committee to ensure the Board has appropriate mix of qualifications, skills and experience. External advisers may be used in this process. Candidates are appointed by the Board and must stand for election at the next general meeting of Shareholders. If a new director is appointed during that year, that person will stand for election by Shareholders at the next annual general meeting. Shareholders are provided with relevant information on the candidates for election. The Nominations Committee reviews appointment criteria from time to time and makes recommendations concerning the re-election of any director by Shareholders.

ASX Recommendations 2.1, 2.4 (refer to best practice summary)

(i) Retirement and re-election of Directors

The Company's Constitution states that one-third of Directors excluding the Managing Director must retire each year. The maximum term that each director can serve in any single term is three years. A director appointed during the year must, under the Constitution, retire at the next annual general meeting. At that meeting, they can stand for re-election. The Board Nominations Committee conducts a peer review of those Directors during the year in which that director will become eligible for re-election.

ASX Recommendation 2.4 (refer to best practice summary)

Continued

(j) Board access to information and advice

All Directors have unrestricted access to Company records and information and receive regular detailed financial and operational reports from executive management to enable them to carry out their duties. Each Director has the right, subject to prior consultation with the Chairman, to seek independent professional advice at the Company's expense if such advice is essential to the proper discharge of the Director's duties. The Chairman may notify other Directors of the approach with any resulting advice being made available to all other Board members.

ASX Recommendation 2.5 (refer to best practice summary)

3 Board Committees

To assist the Board in fulfilling its duties and responsibilities, it has established the following committees:

- · Audit and Risk Committee:
- · Board Nominations Committee: and
- Remuneration Committee.

(a) Audit and Risk Committee

The Audit and Risk Committee is governed by its charter, as approved by the Board. The Charter is available within the Corporate Governance section on Cyclopharm's website, at www.cyclopharm.com.au. The Audit and Risk Committee comprises two Directors, both being non-executive Directors. The non-executive Directors are Mr Gould, Chairman of the Audit Committee and Mr Heaney. The qualifications of the committee are located in the Directors Report on page 12. The Audit Committee's responsibilities include:

- Reviewing procedures, and monitoring and advising on the quality of financial reporting (including accounting policies and financial presentation);
- Reviewing the proposed fees, scope, performance and outcome of external audits. However, the auditors are appointed by the Board;
- Reviewing the procedures and practices that have been implemented by management regarding internal control systems;
- Ensuring that management have established and implemented a system for managing material financial and non-financial risks impacting the Company;
- Reviewing the corporate governance practices and policies of the Company; and
- Reviewing procedures and practices for protecting intellectual property ("IP") and aligning IP to strategy.

The Committee does not comply with the requirement to have an independent chairperson, who is not the chairperson of the Board. The Board believes that Mr Gould is the most appropriate person to be elected Chairman of the Committee. The Board does not comply with the ASX requirement to have at least 3 members on the Audit Committee. The Board believes that the experience that Mr Gould and Mr Heaney have in the finance industry adequately mitigates this non-compliance.

The number of times the Audit and Risk Committee has formerly met and the number of meetings attended by Directors during the financial year are reported in the Directors' Report.



Continued

The Audit and Risk Committee monitors and reviews:

- The effectiveness and appropriateness of the framework used by the Company for managing operational risk;
- The adequacy of the Company's internal controls including information systems controls an security;
- The adequacy of the process for reporting and responding to significant control and regulatory breaches;
- The effectiveness of the compliance function in ensuring adherence to applicable laws and regulations, including the actioning of legal and regulatory developments which may have a significant impact;
- · Operational risk issues;
- Action plans to address control improvement areas.

The Company's Auditor, is requested to attend the Annual General Meeting and to be available to answer Shareholders questions about the conduct of the audit and the preparation and content of the Auditor's Report.

ASX Recommendations 4.2, 4.3, 4.4, 4.5 (refer to best practice summary)

(b) Board Nominations Committee

The Board Nominations Committee is governed by its charter, as approved by the Board. The Charter is available within the Corporate Governance section on Cyclopharm's website, at www.cyclopharm.com.au.

The primary function of the Nominations Committee is performing review procedures to assist the Board in fulfilling its oversight responsibility to Shareholders by ensuring that the Board comprises individuals best able to discharge the responsibilities of Directors having regard to the law and the highest standards of governance. The Committee as delegated by the Board, is responsible for:

- developing and reviewing policies on Board composition, strategic function and size;
- performance review process of the Board, its Committees and individual Directors;
- developing and implementing induction programs for new Directors and ongoing education for existing Directors;
- developing eligibility criteria for nominating Directors;
- recommending appointment of Directors of the Board;
- reviewing director independence; and
- succession planning for the Board.

The number of times the Board Nominations Committee has formerly met and the number of meetings attended by Directors during the financial year are reported in the Directors' Report.

ASX Recommendations 2.4, 2.6 (refer to best practice summary)

(c) Remuneration Committee

The Remuneration Committee is governed by its charter, as approved by the Board. The Charter is available within the Corporate Governance section on Cyclopharm's website, at www.cyclopharm.com.au.

The Remuneration Committee advises the Board on remuneration policies and practices generally, and makes specific recommendations on remuneration packages and other terms of employment for executive Directors, senior executives and non-executive Directors. Each member of the senior executive team signs a formal employment contract at the time of their appointment covering a range of matters including their duties, rights and responsibilities. Executive remuneration and other terms of employment are reviewed annually by the Committee having regard to personal and corporate performance contribution to long-term growth, relevant comparative information and independent expert advice. As well as base salary, remuneration packages may include superannuation and retirement and termination entitlements.

The Remuneration Report, which has been included in the Directors' Report, provides information on the Group's remuneration policies and payment details for Directors and key management personnel.

Continued

The number of times the Board Nominations Committee has formerly met and the number of meetings attended by Directors during the financial year are reported in the Directors' Report. *ASX Recommendation 9.2 (refer to best practice summary)*

4 Recognising and managing risk

A range of factors and risks some of which are beyond the Company's control can influence performance. The Company has in place a range of procedures to identify, assess and control risks which are reviewed by the Audit and Risk Committee and also by the Board periodically.

(a) Board oversight of the risk management system

The Board is responsible for approving and overseeing the risk management system. The Board reviews, at least annually, the effectiveness of the implementation of the risk management controls and procedures.

The Company recognises four main types of risk:

- Market risk, relates to the risk to earnings from changes in market conditions including economic activity, interest rates, investor sentiment and world events.
- Operational risk, relates to inadequacy of or a failure of internal processes, people or systems or from external events.
- Credit risk, relates to the risk that the other party to a transaction will not honour their obligation; and
- Regulatory risk, relates to the risk that there may be changes to legislation (including but not limited to laws which relate to corporations and taxation) in the future which restricts or limits in some way the Company's activities.

ASX recommendations 7.1, 7.4 (refer to best practice summary)

The Board, based on the recommendations of the Managing Director, Mr McBrayer, makes decisions on investments for the Company. The Board considers that the general retention by it of the power to make the final investment or divestment decision by majority vote provides an effective review of the investment strategy.

A majority of the Directors must approve any modification to the investment parameters applying to the Company's assets. Any proposed major change in investment strategy is first put to Shareholders for their approval.

The Board is also responsible for identifying and monitoring areas of significant business risk. Internal control measures currently adopted by the Board include:

- monthly reporting to the Board in respect of operations and the Company's financial position, with a comparison of actual results against budget; and
- regular reports to the Board by appropriate members of the management team and/or independent advisers, outlining the nature of particular risks and highlighting measures which are either in place or can be adopted to manage or mitigate those risks.

(b) Risk management roles and responsibilities

The Board is responsible for approving and reviewing the Company's risk management strategy and policy. Executive management is responsible for implementing the Board approved risk management strategy and developing policies, controls, processes and procedures to identify an manage risks in all of the Company's activities.

(c) Managing Director and Chief Financial Officer Certification

The Managing Director and Chief Financial Officer (or equivalent) provide to the Board written certification that in all material respects:



Continued

- The Company's financial statements present a true and fair view of the Company's financial condition and operational results and are in accordance with relevant accounting standards;
- The statement given to the Board on the integrity of the Company's financial statements is founded on a sound system of risk management, internal compliance and controls which implements the policies adopted by the Board; and
- The Company's risk management, internal compliance and control system is operating efficiently and effectively in all material respects.

ASX recommendations 7.3 (refer to best practice summary)

(d) Internal review and risk evaluation

Assurance is provided to the Board by senior management on the adequacy and effectiveness of management controls for risk.

5 Remuneration

(a) Overview

The Remuneration Committee is responsible for reviewing the compensation arrangements for the Managing Director and other key personnel. The Remuneration Committee is also responsible for reviewing management incentive schemes, superannuation, retirement and termination entitlements, fringe benefits policies, and professional indemnity and liability insurance policies. The nature and amount of each element of the fee or salary of each director and each of the highest-paid officers of the Company are set out in the Remuneration Report on page 17. Non-executive Directors' fees and payments are reviewed annually by the Board. Executive Directors are, subject to the information above, paid in salary or fees.

ASX recommendations 9.1, 9.2, 9.3 (refer to best practice summary)

(b) Equity-based key management personnel remuneration

The Long Term Incentive Plan (LTIP) was approved by Shareholders at the Annual General Meeting held on 8 May 2007 in Melbourne. The purpose of the LTIP is to attract, retain and motivate employees and officers of the Company to drive performance at both the individual and corporate level. Any further participation by Directors in the LTIP will require Shareholders approval in accordance with the ASX Listing Rules.

6 Timely and balanced disclosure

The Company believes that all Shareholders should have equal and timely access to material information about the Company including its financial situation, performance, ownership and governance. The Company's market disclosure policy approved by the Board and governs how the Company communicates with Shareholders and the market. Shareholders are encouraged to participate in general meetings.

(a) Market disclosure policy and practices

The Continuous Disclosure and Market Communication Policy is available within the Corporate Governance section on Cyclopharm's website, at www.cyclopharm.com.au.

This policy includes provision for communications by the Company to:

- Be factual and subject to internal vetting and authorisation before issue;
- Be made in a timely manner;
- Not omit material information;
- Be expressed in a clear and objective manner to allow investors to assess the impact of the information when making investment decisions; and
- Be in compliance with ASX Listing Rules continuous disclosure requirements

Continued

The policy also contains guidelines on information that may be price sensitive. The Company Secretary has been nominated as the person responsible for communications with the Australian Securities Exchange (ASX). This role includes responsibility for ensuring compliance with the continuous disclosure requirements with the ASX Listing Rules and overseeing and coordinating information disclosure to the ASX.

ASX Recommendations 5.1, 5.2, 6.1 (refer to best practice summary)

(b) Communication strategy

The Company publishes on its website the annual reports, profit announcements, press releases and notices to meeting to encourage shareholder and investor participation in Cyclopharm.

ASX Recommendations 5.1, 6.1 (refer to best practice summary)

7 Ethical and responsible decision-making

(a) Code of Ethics and Conduct

The Board endeavours to ensure that the Directors, officers and employees of Cyclopharm act with integrity and observe the highest standards of behaviour and business ethics in relation to their corporate activities. All officers and employees are expected to:

- · comply with the law;
- · act in the best interests of the Company;
- · be responsible and accountable for their actions; and
- observe the ethical principles of fairness, honesty and truthfulness, including prompt disclosure of potential conflicts.

ASX Recommendations 3.1, 3.2, 3.3, 10.1 (refer to best practice summary)

(b) Policy concerning trading in Company securities

On 19 February 2009, the Board resolved to adopt a new Policy concerning trading in Company securities. An executive, director or relevant employees ('employee') must not trade in any securities of the Company at any time when they are in possession of unpublished, price sensitive information in relation to those securities. An employee should not deal in securities of Cyclopharm without receiving clearance from a Committee comprised of the Managing Director and the Chairman (or in the absence of either of these two directors by any other director) who has ensured that there is no unpublished price sensitive information.

Generally, an employee must not be given clearance to deal in any securities of Cyclopharm during a prohibited period. A 'prohibited period' means:

- (a) any close period (that is for the period of one month before the publication of annual and half-yearly financial results);
- (b) any period when there exists any matter which constitutes unpublished price sensitive information in relation to Cyclopharm's securities; or
- (c) any period when the person responsible for the clearance otherwise has reason to believe that the proposed dealing is in breach of this Policy.

As required by the ASX Listing Rules, the Company notifies the ASX of any transaction conducted by directors in the securities of the Company.

ASX Recommendations 3.2 (refer to best practice summary)



Continued

8 Checklist for summarising the best practice recommendations and compliance

	(Principle	Reference	Compliance
Prin	ciple 1: Lay solid foundations for management and oversight		
	Formalise and disclose the functions reserved to the board and those delegated to management	2b	comply
1.2 (Companies should disclose the process for evaluating the performance of senior executives	2g 5a 5b	comply
	Provide the information indicated in the Guide to reporting on Principle 1	2a 2b 5a 5b	comply
	ciple 2: Structure the board to add value	0- 0-1 01-	
	A majority of the board should be independent directors	2a 2d 2h	comply
	The chair should be an independent director	2c	comply
	The roles of chair and managing director should not be exercised by the same individual	2a 2c	comply
	The board should establish a nomination committee	2h 2i 3b	comply
	Companies should disclose the process for evaluating the performance of the board, ts committees and individual directors	2g 3c	oomply.
		o .	comply
2.0 F	Provide the information in the Guide to reporting on this Principle 2	2a 2b 2d 2j 3b	comply
Prin	ciple 3: Promote ethical and responsible decision-making		
3.1	Companies should establish a code of conduct and disclose the code or a summary of the code as to:	7a	comply
	3.1.1 the practices necessary to maintain confidence in the company's integrity		
	3.1.2 the practices necessary to take into account their legal obligations and		
	the reasonable expectations of their stakeholders		
	3.1.3 the responsibility and accountability of individuals for reporting and investigating reports of unethical practices		
3.2	Disclose the policy concerning trading in company securities by directors, officers and employees	7b	comply
3.3	Provide the information indicated in the Guide to reporting on this Principle 3	7a	comply
Prin	ciple 4: Safeguard integrity in financial reporting		
4.1	The board should establish an audit committee	3a	comply
4.2	The audit committee should be structured so that it:	3a	do not comp
	4.2.1 consists only of non-executive directors	04	ao
	4.2.2 consists of a majority of independent directors		
	4.2.3 is chaired by an independent chair, who is not the chair of the board		
	4.2.4 has at least three members		
4.3	The audit committee should have a formal charter	3a	comply
4.4	Provide the information in the Guide to reporting on this Principle 4	2a 3a	comply
	ciple 5: Make timely and balanced disclosure		
Prin 5.1	Establish written policies and procedures designed to ensure compliance with ASX Listing Rule disclosure	60	comply
5.1	Establish written policies and procedures designed to ensure compliance with ASX Listing Rule disclosure requirements and to ensure accountability at a senior management level for that compliance	6a	comply
5.1	Establish written policies and procedures designed to ensure compliance with ASX Listing Rule disclosure	6a 6a	comply comply
5.1	Establish written policies and procedures designed to ensure compliance with ASX Listing Rule disclosure requirements and to ensure accountability at a senior management level for that compliance		
5.1 5.2 Prin	Establish written policies and procedures designed to ensure compliance with ASX Listing Rule disclosure requirements and to ensure accountability at a senior management level for that compliance Provide the information in the Guide to reporting on this Principle 5 ciple 6: Respect the rights of shareholders Design and disclose a communications strategy to promote effective communication with shareholders and	6a	comply
5.1 5.2 Prin	Establish written policies and procedures designed to ensure compliance with ASX Listing Rule disclosure requirements and to ensure accountability at a senior management level for that compliance Provide the information in the Guide to reporting on this Principle 5 ciple 6: Respect the rights of shareholders		
5.1 5.2 Prin 5.1	Establish written policies and procedures designed to ensure compliance with ASX Listing Rule disclosure requirements and to ensure accountability at a senior management level for that compliance Provide the information in the Guide to reporting on this Principle 5 ciple 6: Respect the rights of shareholders Design and disclose a communications strategy to promote effective communication with shareholders and	6a	comply
5.1 5.2 Prin 6.1 6.2	Establish written policies and procedures designed to ensure compliance with ASX Listing Rule disclosure requirements and to ensure accountability at a senior management level for that compliance Provide the information in the Guide to reporting on this Principle 5 ciple 6: Respect the rights of shareholders Design and disclose a communications strategy to promote effective communication with shareholders and encourage participation at general meetings	6a 6a 6b	comply
5.1 5.2 Prin 6.1 6.2 Prin	Establish written policies and procedures designed to ensure compliance with ASX Listing Rule disclosure requirements and to ensure accountability at a senior management level for that compliance Provide the information in the Guide to reporting on this Principle 5 ciple 6: Respect the rights of shareholders Design and disclose a communications strategy to promote effective communication with shareholders and encourage participation at general meetings Provide the information indicated in the Guide to reporting on this Principle 6	6a 6a 6b	comply
5.1 5.2 Prin 6.1 6.2 Prin 7.1	Establish written policies and procedures designed to ensure compliance with ASX Listing Rule disclosure requirements and to ensure accountability at a senior management level for that compliance Provide the information in the Guide to reporting on this Principle 5 ciple 6: Respect the rights of shareholders Design and disclose a communications strategy to promote effective communication with shareholders and encourage participation at general meetings Provide the information indicated in the Guide to reporting on this Principle 6 ciple 7: Recognise and manage risk The board or appropriate board committee should establish policies on risk oversight and management The board should require management to design and implement the risk management and internal control system to manage the company's material business risks and report to it on whether those risks are being effectively	6a 6a 6b 3a	comply
5.1 5.2 Prin 6.1 6.2 Prin 7.1	Establish written policies and procedures designed to ensure compliance with ASX Listing Rule disclosure requirements and to ensure accountability at a senior management level for that compliance Provide the information in the Guide to reporting on this Principle 5 ciple 6: Respect the rights of shareholders Design and disclose a communications strategy to promote effective communication with shareholders and encourage participation at general meetings Provide the information indicated in the Guide to reporting on this Principle 6 ciple 7: Recognise and manage risk The board or appropriate board committee should establish policies on risk oversight and management The board should require management to design and implement the risk management and internal control system to manage the company's material business risks and report to it on whether those risks are being effectively managed and disclose that management has reported to it as to the effectiveness of the company's	6a 6b 3a 4a	comply comply comply
5.1 5.2 Prin 6.1 6.2 Prin 7.1 7.2	Establish written policies and procedures designed to ensure compliance with ASX Listing Rule disclosure requirements and to ensure accountability at a senior management level for that compliance Provide the information in the Guide to reporting on this Principle 5 ciple 6: Respect the rights of shareholders Design and disclose a communications strategy to promote effective communication with shareholders and encourage participation at general meetings Provide the information indicated in the Guide to reporting on this Principle 6 ciple 7: Recognise and manage risk The board or appropriate board committee should establish policies on risk oversight and management The board should require management to design and implement the risk management and internal control system to manage the company's material business risks and report to it on whether those risks are being effectively managed and disclose that management has reported to it as to the effectiveness of the company's management of business risks.	6a 6a 6b 3a	comply
5.1 5.2 Prin 6.1 6.2 Prin 7.1 7.2	Establish written policies and procedures designed to ensure compliance with ASX Listing Rule disclosure requirements and to ensure accountability at a senior management level for that compliance Provide the information in the Guide to reporting on this Principle 5 ciple 6: Respect the rights of shareholders Design and disclose a communications strategy to promote effective communication with shareholders and encourage participation at general meetings Provide the information indicated in the Guide to reporting on this Principle 6 ciple 7: Recognise and manage risk The board or appropriate board committee should establish policies on risk oversight and management The board should require management to design and implement the risk management and internal control system to manage the company's material business risks and report to it on whether those risks are being effectively managed and disclose that management has reported to it as to the effectiveness of the company's	6a 6b 3a 4a	comply comply comply
5.1 Prin 6.2 Prin 7.1 7.2	Establish written policies and procedures designed to ensure compliance with ASX Listing Rule disclosure requirements and to ensure accountability at a senior management level for that compliance Provide the information in the Guide to reporting on this Principle 5 ciple 6: Respect the rights of shareholders Design and disclose a communications strategy to promote effective communication with shareholders and encourage participation at general meetings Provide the information indicated in the Guide to reporting on this Principle 6 ciple 7: Recognise and manage risk The board or appropriate board committee should establish policies on risk oversight and management The board should require management to design and implement the risk management and internal control system to manage the company's material business risks and report to it on whether those risks are being effectively managed and disclose that management has reported to it as to the effectiveness of the company's management of business risks. The chief executive officer (or equivalent) and chief financial officer (or equivalent) should state to the	6a 6b 3a 4a 4c	comply comply comply comply
5.1 Prin 6.2 Prin 7.1 7.2	Establish written policies and procedures designed to ensure compliance with ASX Listing Rule disclosure requirements and to ensure accountability at a senior management level for that compliance Provide the information in the Guide to reporting on this Principle 5 ciple 6: Respect the rights of shareholders Design and disclose a communications strategy to promote effective communication with shareholders and encourage participation at general meetings Provide the information indicated in the Guide to reporting on this Principle 6 ciple 7: Recognise and manage risk The board or appropriate board committee should establish policies on risk oversight and management The board should require management to design and implement the risk management and internal control system to manage the company's material business risks and report to it on whether those risks are being effectively managed and disclose that management has reported to it as to the effectiveness of the company's management of business risks. The chief executive officer (or equivalent) and chief financial officer (or equivalent) should state to the board in writing that in accordance with section 295A of the Corporations Act: 7.3.1 the statement given in accordance with best practice recommendation 4.1 (the integrity of financial statements) is founded on a sound system of risk management and internal compliance and control which implements the practice of the company's risk management and internal compliance and control which implements the practice of the company's risk management and internal compliance and control which implements the practice of the company's risk management and internal compliance and control system is operating efficiently and effectively in all material respects	6a 6b 3a 4a 4c	comply comply comply comply
5.1 5.2 Prin 6.1 6.2 Prin 7.1 7.2	Establish written policies and procedures designed to ensure compliance with ASX Listing Rule disclosure requirements and to ensure accountability at a senior management level for that compliance Provide the information in the Guide to reporting on this Principle 5 ciple 6: Respect the rights of shareholders Design and disclose a communications strategy to promote effective communication with shareholders and encourage participation at general meetings Provide the information indicated in the Guide to reporting on this Principle 6 ciple 7: Recognise and manage risk The board or appropriate board committee should establish policies on risk oversight and management The board should require management to design and implement the risk management and internal control system to manage the company's material business risks and report to it on whether those risks are being effectively managed and disclose that management has reported to it as to the effectiveness of the company's management of business risks. The chief executive officer (or equivalent) and chief financial officer (or equivalent) should state to the board in writing that in accordance with section 295A of the Corporations Act: 7.3.1 the statement given in accordance with best practice recommendation 4.1 (the integrity of financial statements) is founded on a sound system of risk management and internal compliance and control which implements the paradopted by the board 7.3.2 the company's risk management and internal compliance and control system is operating efficiently and	6a 6b 3a 4a 4c	comply comply comply comply
5.1 5.2 Prin 6.1 6.2 Prin 7.1 7.2	Establish written policies and procedures designed to ensure compliance with ASX Listing Rule disclosure requirements and to ensure accountability at a senior management level for that compliance Provide the information in the Guide to reporting on this Principle 5 ciple 6: Respect the rights of shareholders Design and disclose a communications strategy to promote effective communication with shareholders and encourage participation at general meetings Provide the information indicated in the Guide to reporting on this Principle 6 ciple 7: Recognise and manage risk The board or appropriate board committee should establish policies on risk oversight and management The board should require management to design and implement the risk management and internal control system to manage the company's material business risks and report to it on whether those risks are being effectively managed and disclose that management has reported to it as to the effectiveness of the company's management of business risks. The chief executive officer (or equivalent) and chief financial officer (or equivalent) should state to the board in writing that in accordance with section 295A of the Corporations Act: 7.3.1 the statement given in accordance with best practice recommendation 4.1 (the integrity of financial statements) is founded on a sound system of risk management and internal compliance and control which implements the practice of the company's risk management and internal compliance and control which implements the practice of the company's risk management and internal compliance and control which implements the practice of the company's risk management and internal compliance and control system is operating efficiently and effectively in all material respects	6a 6b 3a 4a 4c bolicies	comply comply comply comply comply
5.1 5.2 Prin 6.1 6.2 Prin 7.1 7.2	Establish written policies and procedures designed to ensure compliance with ASX Listing Rule disclosure requirements and to ensure accountability at a senior management level for that compliance Provide the information in the Guide to reporting on this Principle 5 ciple 6: Respect the rights of shareholders Design and disclose a communications strategy to promote effective communication with shareholders and encourage participation at general meetings Provide the information indicated in the Guide to reporting on this Principle 6 ciple 7: Recognise and manage risk The board or appropriate board committee should establish policies on risk oversight and management The board should require management to design and implement the risk management and internal control system to manage the company's material business risks and report to it on whether those risks are being effectively managed and disclose that management has reported to it as to the effectiveness of the company's management of business risks. The chief executive officer (or equivalent) and chief financial officer (or equivalent) should state to the board in writing that in accordance with section 295A of the Corporations Act: 7.3.1 the statement given in accordance with best practice recommendation 4.1 (the integrity of financial statements) is founded on a sound system of risk management and internal compliance and control which implements the peradopted by the board 7.3.2 the company's risk management and internal compliance and control system is operating efficiently and effectively in all material respects Provide the information in the Guide to reporting on this Principle 7	6a 6b 3a 4a 4c bolicies	comply comply comply comply comply
5.1 5.2 Prin 6.1 6.2 Prin 7.1 7.2	Establish written policies and procedures designed to ensure compliance with ASX Listing Rule disclosure requirements and to ensure accountability at a senior management level for that compliance Provide the information in the Guide to reporting on this Principle 5 ciple 6: Respect the rights of shareholders Design and disclose a communications strategy to promote effective communication with shareholders and encourage participation at general meetings Provide the information indicated in the Guide to reporting on this Principle 6 ciple 7: Recognise and manage risk The board or appropriate board committee should establish policies on risk oversight and management The board should require management to design and implement the risk management and internal control system to manage the company's material business risks and report to it on whether those risks are being effectively managed and disclose that management has reported to it as to the effectiveness of the company's management of business risks. The chief executive officer (or equivalent) and chief financial officer (or equivalent) should state to the board in writing that in accordance with section 295A of the Corporations Act: 7.3.1 the statement given in accordance with best practice recommendation 4.1 (the integrity of financial statements) is founded on a sound system of risk management and internal compliance and control which implements the positional process of the company's risk management and internal compliance and control which implements the positional process of the company's risk management and internal compliance and control system is operating efficiently and effectively in all material respects Provide the information in the Guide to reporting on this Principle 7	6a 6b 3a 4a 4c blicies 4a	comply comply comply comply comply comply

Statement of Comprehensive Income

for the year ended 31 December 2009

		(Consolidated		Parent
		2009	2008	2009	2008
	Notes	\$	\$	\$	\$
Continuing Operations					
Sales revenue	4	11,098,579	10,888,269	_	_
Finance revenue		93,186	49,377	70,901	14,589
Other revenue	4	2,403,090	52,852	2,805,215	524,320
Total Revenue		13,594,855	10,990,498	2,876,116	538,909
Costs of materials and manufacturing	4a	(2,546,484)	(2,531,571)	_	_
Employee benefits expense	4e	(3,537,984)	(3,267,330)	(254,507)	(358,102)
Advertising and promotion expense		(271,165)	(208,304)	_	_
Depreciation and amortisation expense	4c	(450,229)	(331,184)	_	_
Freight and duty expense		(384,682)	(443,921)	_	_
Research and development expense	4d	(39,728)	(35,989)	_	_
Administration expense	4f	(2,875,245)	(1,843,893)	(1,080,326)	(448,738)
Other expenses	4g	(784,334)	(177,871)		(148,918)
Profit / (loss) before tax and finance costs		2,705,004	2,150,435	1,541,283	(416,849)
Finance costs	4b	(137,503)	(253,961)	(125,028)	(237,584)
Profit / (loss) before income tax		2,567,501	1,896,474	1,416,255	(654,433)
Income tax (expense) / credit	5	(523,011)	(191,214)	(447,451)	175,243
Net profit / (loss) attributable to members of the parent		2,044,490	1,705,260	968,804	(479,190)
Other comprehensive income after income ta	x				
Exchange difference on translating foreign contr	olled entitie	s (1,363,434)	860,234	_	_
Total comprehensive income for the year		681,056	2,565,494	968,804	(479,190)
Earnings per share (cents per share)	6	cents	cents		
Basic earnings per share for continuing operatio		1.20	1.20		
basic earrings per snare for confinition oberatio					

The Statement of Comprehensive Income is to be read in conjunction with the notes to the financial statements.

1.20

1.20



Diluted earnings per share

Statement of Financial Position

as at 31 December 2009

		(Consolidated		Parent
		2009	2008	2009	2008
	Notes	\$	\$	\$	\$
Assets					
Current Assets					
Cash and cash equivalents	7	4,612,205	4,206,271	2,886,619	2,669,372
Trade and other receivables	8	4,281,369	4,727,077	207,773	1,094,318
Inventories	9	3,242,992	2,855,366	_	_
Other assets		33,227	654,869		_
Total Current Assets		12,169,793	12,443,583	3,094,392	3,763,690
Non-current Assets					
Trade and other receivables	8	_		5,794,748	3,746,699
Property, plant and equipment	10	5,052,951	2,725,834		_
Investments in subsidiaries	11	_	_	6,122,017	6,122,017
Intangible assets	12	2,421,667	2,793,853		_
Deferred tax assets	5	_	_	158,409	618,330
Total Non-current Assets		7,474,618	5,519,687	12,075,174	10,487,046
Total Assets		19,644,411	17,963,270	15,169,566	14,250,736
Liabilities					
Current Liabilities					
Trade and other payables	13	1,900,153	1,561,023	66,480	79,357
Interest bearing loans and borrowings	14	1,757,350	_	1,757,350	_
Provisions	15	498,283	371,534	47,000	53,500
Tax liabilities	5	174,039	5,071	_	_
Total Current Liabilities		4,329,825	1,937,628	1,870,830	132,857
Non-current Liabilities					
Interest bearing loans and borrowings	14	975,900	2,733,250	975,900	2,733,250
Provisions	15	42,741	31,359	· —	_
Deferred tax liabilities	5	367,304	50,232	716,976	821,856
Total Non-current Liabilities		1,385,945	2,814,841	1,692,876	3,555,106
Total Liabilities		5,715,770	4,752,469	3,563,706	3,687,963
Net Assets		13,928,641	13,210,801	11,605,860	10,562,773
Equity					
Contributed equity	16	11,088,908	11,126,408	11,289,438	11,289,438
Employee equity benefits reserve	23	217,972	143,689	217,972	143,689
Foreign currency translation reserve	20	(834,454)	528,980		- 10,000
Retained Profits (Accumulated losses)		3,456,215	1,411,724	98,450	(870,354)

The Statement of Financial Position is to be read in conjunction with the notes to the financial statements.

Statement of Cash Flows

for the year ended 31 December 2009

			Consolidated	Paren	
		2009	2008	2009	2008
	Notes	\$	\$	\$	\$
Operating activities					
Receipts from customers		14,569,018	9,720,857	2,805,215	_
Payments to suppliers and employees		(10,641,452)	(8,030,245)	(467,665)	(2,103,720
Interest received		93,186	49,377	70,901	14,589
Borrowing costs paid		(137,503)	(253,961)	(125,028)	(237,585
Income tax paid		(192,216)	_	_	_
Net cash flows from / (used) operating activities	7	3,691,033	1,486,028	2,283,423	(2,326,716)
Investing activities					
Acquisition of minority interest in subsidiaries		_	_	_	(37,501
Purchase of property, plant and equipment		(2,732,029)	(2,043,060)	_	_
Payments for defered expenditure		(364,836)	(783,126)	_	_
Net cash flows used in investing activities		(3,096,865)	(2,826,186)	_	(37,501
Financing activities					
Proceeds from issue of shares		_	3,180,000	_	3,180,000
Costs of raising capital		_	(153,820)	_	(153,820
Proceeds from borrowings		_	1,221,750	_	1,221,750
Loans from / (repaid) related entities		_		(2,066,176)	299,050
Net cash flows from financing activities		_	4,247,930	(2,066,176)	4,546,980
Net increase / (decrease) in cash and cash equi	ivalents	594,168	2,907,772	217,247	2,182,763
Cash and cash equivalents					
at beginning of the period		4,206,271	1,204,543	2,669,372	486,609
net foreign exchange differences from translation of cash and cash equivalents		(188,234)	93,956	_	_
at end of the period	7	4,612,205	4,206,271	2,886,619	2,669,372

The Statement of Cash Flows is to be read in conjunction with the notes to the financial statements.



Statement of Changes in Equity

Share capital

Total

Other

for the year ended 31 December 2009

	Snare capital	Otner Contributed Equity	Contributed Equity	
Consolidated	\$	\$	\$	
Balance at 1 January 2008	13,349,740	(5,295,657)	8,054,083	
Cost of share based payments	_	_	_	
Other comprehensive income	_	_	_	
Total income (expense) for the ye recognised directly in equity	ar <u> </u>	_	_	
Profit for the year	_	_	_	
Total income (expense) for the	year —	_	_	
Issue of share capital	3,180,000	_	3,180,000	
Capital raising costs	(107,674)	_	(107,674)	
Other	_	_	_	
Balance at 31 December 2008	16,422,066	(5,295,657)	11,126,408	
Balance at 1 January 2009	16,422,066	(5,295,657)	11,126,409	
Cost of share based payments	<u> </u>	_	—	
Other comprehensive income	_	_	_	
Total income (expense) for the ye recognised directly in equity	ar —	_	_	
Profit for the year	_	_	_	
Total income (expense) for the	year —	_	_	
Other	_	(37,501)	(37,501)	
Balance at 31 December 2009	16,422,066	(5,333,158)	11,088,908	

The Statement of Changes in Equity is to be read in conjunction with the notes to the financial statements.

Accumulated Profits	Foreign Currency Translation Reserve	Employee Equity Benefits Reserve	Attributable to Equity Holders of the Parent	Total
\$	\$	\$	\$	\$
(293,448)	(331,254)	73,666	7,503,047	7,503,047
_	_	70,023	70,023	70,023
_	860,234	_	860,234	860,234
_	860,234	70,023	930,257	930,257
1,705,260	_	_	1,705,260	1,705,260
1,705,260	860,234	70,023	2,635,517	2,635,517
			3,180,000	3,180,000
_			(107,674)	(107,674)
(88)	_	_	(88)	(88)
(00)			()	()
1,411,724	528,980	143,689	13,210,801	13,210,801
1,411,725	528,980	143,689	13,210,803	13,210,803
_	_	74,283	74,283	74,283
_	(1,363,434)	_	(1,363,434)	(1,363,434)
_	(1,363,434)	74,283	(1,289,151)	(1,289,151)
2,044,490	_	_	2,044,490	2,044,490
2,044,490	(1,363,434)	74,283	755,339	755,339
		,===	(37,501)	(37,501)
3,456,215	(834,454)	217,972	13,928,641	13,928,641



Statement of Changes in Equity

for the year ended 31 December 2009

	Share capital	Accumulated Losses	Attributable to Equity Holders of the Parent		Total
Parent	\$	\$	\$	\$	\$
Balance at 1 January 2008	8,217,112	(391,164)	7,825,948	73,666	7,899,614
Cost of share based payment	_	_	_	70,023	70,023
Loss for the year	_	(479,190)	(479,190)	_	(479,190)
Issue of share capital	3,180,000	_	3,180,000	_	3,180,000
Capital raising costs	(107,674)	_	(107,674)	_	(107,674)
Balance at 31 December 2008	11,289,438	(870,354)	10,419,084	143,689	10,562,773
Balance at 1 January 2009	11,289,438	(870,354)	10,419,084	143,689	10,562,773
Cost of share based payment	_	_	_	74,283	74,283
Profit for the year	_	968,804	968,804	_	968,804
Balance at 31 December 2009	11,289,438	98,450	11,387,888	217,972	11,605,860

The Statement of Changes in Equity is to be read in conjunction with the notes to the financial statements.

for the year ended 31 December 2009

1. Corporate Information

The financial report of Cyclopharm Limited ("Cyclopharm" or the "Company") for the year ended 31 December 2009 was authorised for issue by a resolution of the Directors'.

Cyclopharm is a Company limited by shares incorporated and domiciled in Australia. The shares are publicly traded on the Australian Securities Exchange ("ASX").

During the year the principal continuing activities of the consolidated entity consisted of the manufacture and sale of medical equipment and radiopharmaceuticals, including associated research and development.

2. Summary of Significant Accounting Policies

a) Basis of Preparation

The financial report is a general-purpose financial report, which has been prepared in accordance with the requirements of the Corporations Act 2001 and Australian Accounting Standards. The financial report has also been prepared on a historical cost basis.

The financial report is presented in Australian dollars.

b) Statement of compliance

The financial report complies with Australian Accounting Standards, which include Australian equivalents to International Financial Reporting Standards ('AIFRS'). Compliance with AIFRS ensures that the financial report, comprising the financial statements and notes thereto, complies with International Financial Reporting Standards ('IFRS').

The following standards and amendments were available for early adoption but have not been applied by the consolidated entity in these financial statements:

Reference	Title	Summary	Application date of standard	Impact on Group financial report	Application date for Group*
AASB 2009-5	Further Amendments to Australian Accounting Standards arising from the Annual Improvements Project [AASB 5, 8, 101, 107, 117, 118, 136 & 139]	The amendments to some Standards result in accounting changes for presentation, recognition or measurement purposes, while some amendments that relate to terminology and editorial changes are expected to have no or minimal effect on accounting except for the following: The amendment to AASB 117 removes the specific guidance on classifying land as a lease so that only the general guidance remains. Assessing land leases based on the general criteria may result in more land leases being classified as finance leases and if so, the type of asset which is to be recorded (intangible vs. property, plant and equipment) needs to be determined. The amendment to AASB 101 stipulates that the terms of a liability that could result, at anytime, in its settlement by the issuance of equity instruments at the option of the counterparty do not affect its classification. The amendment to AASB 107 explicitly states that only expenditure that results in a recognised asset can be classified as a cash flow from investing activities. The amendment to AASB 118 provides additional guidance to determine whether an entity is acting as a principal or as an agent. The features indicating an entity is acting as a principal are whether the entity: Has primary responsibility for providing the goods or service; Has inventory risk; Has discretion in establishing prices; Bears the credit risk.	1 January 2010	The Group does not currently have land that could be affected by these amendments. The amendments are not expected to have any impact on the Group's financial report.	1 October 2010



Reference	Title	Summary	Application date of standard	Impact on Group financial report	Application date for Group*
AASB 2009-5 (con't)	Further Amendments to Australian Accounting Standards arising from the Annual Improvements Project [AASB 5, 8, 101, 107, 117, 118, 136 & 139]	The amendment to AASB 136 clarifies that the largest unit permitted for allocating goodwill acquired in a business combination is the operating segment, as defined in IFRS 8 before aggregation for reporting purposes. The main change to AASB 139 clarifies that a prepayment option is considered closely related to the host contract when the exercise price of a prepayment option reimburses the lender up to the approximate present value of lost interest for the remaining term of the host contract. The other changes clarify the scope exemption for business combination contracts and provide clarification in relation to accounting for cash flow hedges.	1 January 2010	The Group does not currently have prepayment options that could be affected by these amendments. The amendments are not expected to have any impact on the Group's financial report.	1 October 2010
AASB 2009-7	Amendments to Australian Accounting Standards [AASB 5, 7, 107, 112, 136 & 139 & Interpretation 17]	These comprise editorial amendments and are expected to have no major impact on the requirements of the amended pronouncements.	1 July 2009	These comprise editorial amendments and are expected to have no major impact on the requirements of the amended pronouncements.	1 October 2009
AASB 2009-8	Amendments to Australian Accounting Standards - Group Cash-settled Share-based Payment Transactions [AASB 2]	This Standard makes amendments to Australian Accounting Standard AASB 2 Share-based Payment and supersedes Interpretation 8 Scope of AASB 2 and Interpretation 11 AASB 2 – Group and Treasury Share Transactions. The amendments clarify the accounting for group cash-settled share-based payment transactions in the separate or individual financial statements of the entity receiving the goods or services when the entity has no obligation to settle the share-based payment transaction. The amendments clarify the scope of AASB 2 by requiring an entity that receives goods or services in a share-based payment arrangement to account for those goods or services no matter which entity in the group settles the transaction, and no matter whether the transaction is settled in shares or cash.	1 January 2010	The Group does not currently have any share based payment transactions with an entity that receives goods or services that could be affected by these amendments. The amendments are not expected to have any impact on the Group's financial report.	1 October 2010
AASB 2009-14	Amendments to Australian Interpretation – Prepayments of a Minimum Funding Requirement	These amendments arise from the issuance of Prepayments of a Minimum Funding Requirement (Amendments to IFRIC 14). The requirements of IFRIC 14 meant that some entities that were subject to minimum funding requirements could not treat any surplus in a defined benefit pension plan as an economic benefit. The amendment requires entities to treat the benefit of such an early payment as a pension asset. Subsequently, the remaining surplus in the plan, if any, is subject to the same analysis as if no prepayment had been made.	1 January 2011	The Group does not currently have a defined benefit pension plan that could be affected by these amendments. The amendments are not expected to have any impact on the Group's financial report.	1 January 2011
Interpretation 19*	Interpretation 19 Extinguishing Financial Liabilities with Equity Instruments	This interpretation clarifies that equity instruments issued to a creditor to extinguish a financial liability are "consideration paid" in accordance with paragraph 41 of IAS 39. As a result, the financial liability is derecognised and the equity instruments issued are treated as consideration paid to extinguish that financial liability. The interpretation states that equity instruments issued in a debt for equity swap should be measured at the fair value of the equity instruments issued, if this can be determined reliably. If the fair value of the equity instruments issued is not reliably determinable, the equity instruments should be measured by reference to the fair value of the financial liability extinguished as of the date of extinguishment.	1 July 2010	The Group does not currently have a defined benefit pension plan that could be affected by these amendments. The amendments are not expected to have any impact on the Group's financial report.	1 January 2011

^{*} designates the beginning of the applicable annual reporting period unless otherwise stated.

Continued

c) Basis of consolidation

The consolidated financial statements comprise the financial statements of Cyclopharm and its subsidiaries as at 31 December each year ('the Group').

Subsidiaries

Subsidiaries are consolidated from the date on which control is transferred to the Group and cease to be consolidated from the date on which control is transferred out of the Group. Where there is loss of control of a subsidiary, the consolidated financial statements include the results for the part of the reporting period during which Cyclopharm has control.

The financial statements of subsidiaries are prepared for the same reporting period as the parent Company, using consistent accounting policies. Adjustments are made to bring into line any dissimilar accounting policies that may exist.

Transactions eliminated on consolidation

All intercompany balances and transactions, including unrealised profits arising from intragroup transactions, have been eliminated in full. Unrealised losses are eliminated unless costs cannot be recovered.

The Directors have identified that the business combination, encompassing the restructure of the Cyclopharm Group that occurred in May 2006 constituted a reverse acquisition as defined under AASB3 Business Combinations. Accordingly the consolidated financial statements have been issued under the name of the new legal parent, Cyclopharm, but reflect a continuation of the financial statements of the economic entity that existed prior to the business combination/reorganisation.

For business combinations involving entities under common control, which are outside the scope of AASB 3 Business Combinations, the Company applies the purchase method of accounting by the legal parent.

d) Foreign currency translation

Functional and presentation currency

The functional currency of each of the group's entities is measured using the currency of the primary economic environment in which that entity operates. The consolidated financial statements are presented in Australian dollars (Aud \$) which is the parent entity's functional and presentation currency.

Transactions and balances

Transactions in foreign currencies are initially recorded in the functional currency at the exchange rates ruling at the date of the transaction. Foreign currency monetary items are translated at the year-end exchange rate. Non-monetary items that are measured in terms of historical cost continue to be carried at the exchange rate at the date of the transaction. Non-monetary items measured at fair value are reported at the exchange rate when the fair value was determined.

Exchange differences arising on the translation of monetary items are recognised in the Statement of Comprehensive Income, except where deferred in equity as a qualifying cash flow or net investment hedge. On disposal of a foreign entity the deferred cumulative amount in equity is recognised in the Statement of Comprehensive Income.

Group companies

The functional currency of the overseas subsidiaries Cyclomedica Ireland Limited, Cyclomedica Germany GmbH, Cyclomedica Europe Limited, is European Euro (Euro \in) and Cyclomedica Canada Limited is Canadian dollars (Can \circ).

The financial results and position of foreign operations whose functional currency is different from the group's presentation currency are translated as follows:

 Assets and liabilities are translated at year-end exchange rates prevailing at that reporting date.



Continued

- Income and expenses are translated at the weighted average exchange rates for the period.
- Retained profits are translated at the exchange rates prevailing at the date of the transaction.

Exchange differences arising on the translation of foreign operations are transferred directly to the group's foreign currency translation reserve in the Statement of Financial Position. These differences are recognised in the Statement of Comprehensive Income in the period in which the entity is disposed. Exchange differences arising on the translation of non-monetary items are recognised directly in equity to the extent that the gain or loss is directly recognised in equity, otherwise the exchange difference is recognised in the Statement of Comprehensive Income.

e) Income tax

Income tax on the profit and loss for the year comprises current and deferred tax. Income tax is recognised in the Statement of Comprehensive Income, except to the extent that it relates to items recognised directly to equity, in which case it is recognised in equity. Current tax is the expected tax payable on the taxable income for the year, using tax rates enacted or substantially enacted at the Statement of Financial Position date, and any adjustment to tax payable in respect of previous years.

Deferred tax is provided using the Statement of Financial Position liability method, providing for temporary differences between the carrying amounts of assets and liabilities for financial reporting purposes and the amounts used for taxation purposes. The amount of deferred tax provided is based on the expected manner of realisation or settlement of the carrying amount of assets and liabilities, using tax rates enacted or substantially enacted at the Statement of Financial Position date and are expected to apply when the deferred tax asset is realised or the deferred tax liability is settled. A deferred tax asset is recognised only to the extent that it is probable that future taxable profits will be available against which the asset can be utilised. Deferred tax assets are reduced to the extent that it is no longer probable that the related tax benefit will be realised.

Tax consolidation

The Company is the head entity of the tax consolidated group comprising all the Australian wholly owned subsidiaries. The implementation date for the tax consolidated group was 31 May 2006, current tax expense/income, deferred tax liabilities and deferred tax assets arising from temporary differences of the members of the tax consolidated group are recognised in the separate financial statements of the members of the tax consolidated group using a "stand alone basis without adjusting for intercompany transactions" approach by reference to the carrying amounts of assets and liabilities in the separate financial statements of each entity and the tax values applying under consolidation.

Any current tax Australian liabilities (or assets) and deferred tax assets arising from unused tax losses of the subsidiaries is assumed by the head entity in the tax consolidated group and are recognised as amounts payable (receivable) to (from) other entities in the tax consolidated group. Any difference between these amounts is recognised by the head entity as an equity contribution or distribution.

The Company recognises deferred tax assets arising from unused tax losses of the tax consolidated group to the extent that it is probable that future taxable profits of the tax consolidated group will be available against which the asset can be utilised.

Any subsequent period adjustments to deferred tax assets arising from unused tax losses as a result of revised assessments of the probability of recoverability is recognised by the head entity only.

f) Property, plant and equipment

Plant and equipment is measured at cost less accumulated depreciation and impairment losses.

The cost of fixed assets constructed within the economic entity includes the cost of materials, direct labour, borrowing costs and an appropriate proportion of fixed and variable overheads. Subsequent costs are included in the asset's carrying amount or recognised as a separate

Continued

asset, as appropriate, only when it is probable that future economic benefits associated with the item will flow to the group and the cost of the item can be reliably. All other repairs and maintenance are charged to the Statement of Comprehensive Income during the financial period in which they are incurred.

Certain expenditure in establishing and commissioning Cyclopharm's PET central Pharmacies has been capitalised. No amortisation has been applied as the asset is not yet deemed held for use. No impairment provision has been deemed appropriate. The Directors are satisfied that the future economic benefits will eventuate to justify the capitalisation of the expenditure incurred.

Impairment

The carrying amount of plant and equipment is reviewed annually by Directors to consider impairment. The recoverable amount is assessed on the basis of the expected net cash flows that will be received from the assets employment and subsequent disposal. The expected net cash flows have been discounted to their present values in determining recoverable amounts.

Depreciation

The depreciable amount of all fixed assets including capitalised lease assets are depreciated on a straight-line basis over their useful lives commencing from the time the asset is held ready for use. Leasehold improvements are depreciated over the shorter of either the unexpired period of the lease or the estimated useful lives of the improvements.

Depreciation is calculated on a straight-line basis over the estimated useful life of the asset as follows:

	Basis	Method
Plant and equipment	10-33%	Straight-line method
Leasehold Improvements	20-50%	Straight-line method
Motor vehicles	20-25%	Straight-line method
	Patents and licences	Technegas Development costs
Useful lives	Patents – Finite Licenses – Infinite	Finite
Method used	8 - 10 years - Straight line	8 - 10 years - Straight line
Internally generated / Acquired	Acquired	Internally generated
Impairment test / Recoverable Amount testing	Annually and where an indicator of impairment exists	Amortisation method reviewed at each financial year-end; Reviewed annually for indicator of impairment

An item of property, plant and equipment is derecognised upon disposal or when no future economic benefits are expected to arise from the continued use of the asset. Any gain or loss arising on de-recognition of the asset (calculated as the difference between the net disposal proceeds and the carrying amount of the item) is included in the Statement of Comprehensive Income in the year the item is derecognised.

g) Borrowing costs

Borrowing costs that are directly attributable to the acquisition, construction or production of assets that necessarily take a substantial period of time to prepare for their intended use or sale, are added to the cost of those assets, until such time as the assets are substantially ready for their intended use or sale.

All other borrowing costs are recognised in the Statement of Comprehensive Income in the year in which they are incurred.

Borrowing costs include interest, amortisation of discounts or premiums relating to borrowings, amortisation of ancillary costs incurred in connection with arrangement of borrowings, foreign exchange losses net of hedged amounts on borrowings, including trade creditors and lease finance charges.



Continued

h) Intangibles

Intangible assets

Intangible assets acquired separately are capitalised at cost and from a business combination are capitalised at fair value as at the date of acquisition. Following initial recognition, the cost model is applied to the class of intangible assets.

The useful lives of these intangible assets are assessed to be either finite or indefinite. Where amortisation is charged on assets with finite lives, this expense is taken to the Statement of Comprehensive Income through the 'depreciation and amortisation' line item.

Intangible assets, excluding development costs, created within the business are not capitalised and expenditure is charged against profits in the year in which the expenditure is incurred.

Intangible assets are tested for impairment where an indicator of impairment exists, and in the case of indefinite life intangibles, annually, either individually or at the cash generating unit level. Useful lives are also examined on an annual basis and adjustments, where applicable, are made on a prospective basis.

Research and development costs

Expenditure on research activities is recognised as an expense when incurred.

Expenditure on development activities is capitalised only when it is probable that future benefits will exceed deferred costs and these benefits can be reliably measured. Capitalised development expenditure is stated at cost less accumulated amortisation. Amortisation is calculated using a straight-line method to allocate the costs over a period during which the related benefits are expected to be realised.

Expenditure on the development of the TechnegasPlus generator has been capitalised. A useful life of 9 years has been applied and amortisation for the year included in the Statement of Comprehensive Income. No impairment provision has been deemed appropriate. The Directors are satisfied that the future economic benefits will eventuate to justify the capitalisation of the expenditure incurred.

Expenditure on costs incurred in the application to the Food & Drug Administration authority have been capitalised. A useful life has not been determined as Cyclopharm have not yet received approval from the Food & Drug Administration authority. During the year, \$691,705 was written off the capitalised costs following the settlement of a claim against Clinquest Inc. No impairment provision has been deemed necessary at balance date. The Directors are satisfied that the future economic benefits will eventuate to justify the carrying value of the capitalised expenditure.

Development expenditure is tested annually for impairment or more frequently if events or changes in circumstances indicate that it might be impaired. Capitalised development expenditure is measured at cost less any accumulated amortisation and impairment losses.

i) Inventories

Inventories are valued at the lower of cost and net realisable value where net realisable value is the estimated selling price in the ordinary course of business, less estimated costs of completion and the estimated costs necessary to make the sale.

Costs incurred in bringing each product to its present location and conditions are accounted for as follows:

- Raw materials: purchase cost on a first-in, first-out basis;
- Finished goods and work-in-progress: cost of direct materials and labour and an appropriate
 portion of manufacturing overheads based on normal operating capacity but excluding
 borrowing costs.

j) Trade and other receivables

Trade receivables, which generally have 30-90 day terms, are recognised and carried at original invoice amount less an allowance for any uncollectible amounts. A specific estimate for doubtful debts is made when collection of the full amount is no longer probable. Bad debts are written off when identified.

Continued

k) Cash and cash equivalents

Cash and cash equivalents comprise cash on hand, deposits held at call with banks, short-term deposits with an original maturity of three months or less and bank overdrafts. Bank overdrafts are shown within short-term borrowings in current liabilities on the Statement of Financial Position. For the purposes of the Statement of Cash Flows, cash and cash equivalents consist of cash and cash equivalents as defined above, net of outstanding bank overdrafts.

I) Trade and other payables

Trade payables and other payables are carried at amortised costs and represent liabilities for goods and services provided to the Group prior to the end of the financial year that are unpaid and arise when the Group becomes obliged to make future payments in respect of the purchase of these goods and services. Trade payables are normally settled within 30 to 60 days.

m) Interest-bearing loans and borrowings

All loans and borrowings are initially recognised at cost, being the fair value of the consideration received net of issue costs associated with the borrowing. After initial recognition, interest-bearing loans and borrowings are subsequently measured at amortised cost using the effective interest method. Amortised cost is calculated by taking into account any issue costs and any discount or premium on settlement. Gains and losses are recognised in the Statement of Comprehensive Income when the liabilities are derecognised and as well as through the amortisation process.

n) Provisions

Provisions are recognised when the Group has a present obligation (legal or constructive) as a result of past events, for which it is probable that an outflow of economic benefits will result and that an outflow can be reliably measured. Where the Group expects some or all of a provision to be reimbursed, for example under an insurance contract, the reimbursement is recognised as a separate asset but only when the reimbursement is virtually certain. The expense relating to any provision is presented in the Statement of Comprehensive Income net of any reimbursement.

o) Employee entitlements

Provision is made for employee benefits accumulated as a result of employees rendering services up to the reporting date. These benefits include wages and salaries, annual leave and long service leave.

Employee benefits expected to be settled within twelve months of the reporting date are measured at their nominal amounts based on remuneration rates which are expected to be paid when the liability is settled plus related on-costs. All other employee benefit liabilities are measured at the present value of the estimated future cash outflow to be made in respect of services provided by employees up to the reporting date. In determining the present value of future cash outflows, the market yield as at the reporting date on national government bonds, which have terms to maturity approximating the terms of the related liability, are used.

Employee benefit expenses and revenues arising in respect of wages and salaries, non-monetary benefits, annual leave, long service leave and other leave benefits; and other types of employee benefits are recognised against profits on a net basis in their respective categories.

p) Employee share and performance share schemes

The fair value of performance rights issued under the Cyclopharm Long Term Incentive Plan are recognised as a personnel expense over the vesting period with a corresponding increase in Employee Equity Benefits Reserve.

The fair value of performance the implied option attached to shares granted is determined using a pricing model that takes into account factors that include exercise price, the term of the performance option, the vesting and performance criteria, the share price at grant date and the expected price volatility of the underlying share. The fair value calculation excludes the impact



Continued

of any non market vesting conditions. Non market vesting conditions are included in assumptions about the number of performance options that are expected to become exercisable. At each balance date, the entity revises its estimate of the number of performance rights that are expected to become exercisable. The personnel expense recognised each period takes into account the most recent estimate.

Shares issued under employee and executive share plans are held in trust until vesting date. Unvested shares held by the trust are consolidated into the group financial statements.

q) Leases

Operating Leases

Leases where the lessor retains substantially all the risks and benefits of ownership of the asset are classified as operating leases. Operating lease payments are recognised as an expense in the Statement of Comprehensive Income on a straight-line basis over the lease term. Lease incentives under operating leases are recognised as a liability and amortised on a straight-line basis over the life of the lease.

r) Revenue recognition

Revenue is recognised to the extent that it is probable that the economic benefits will flow to the Group and the revenue can be reliably measured. The following specific recognition criteria must also be met before revenue is recognised:

Sale of goods

Revenue is recognised (net of returns, discounts and allowances) when the significant risks and rewards of ownership and therefore control of the goods have passed to the buyer and can be measured reliably. Control is considered to have passed to the buyer at the time of delivery of the goods to the customer.

Interest

Revenue is recognised as the interest accrues using the effective interest rate method, which is the rate that exactly discounts estimated future cash receipts through the expected life of the financial instrument to the net carrying amount of the financial asset.

Dividends

Revenue from quoted investments is recognised in the Statement of Comprehensive Income on the day which the relevant investment is first quoted on an "ex-basis". Dividend revenue is recognised net of any franking credits.

Revenue from distributions from controlled entities is recognised by the Company when they are declared by the controlled entities. Revenue from dividends from associates and other investments is recognised when dividends are received. Dividends received out of preacquisition reserves are eliminated against the carrying amount of the investment and not recognised in revenue.

Research and development grants

Where a grant is received relating to research and development costs that have been expensed, the grant is recognised as revenue.

All revenue is stated net of the amount of goods and services tax ("GST").

s) Other taxes

Revenues, expenses and assets are recognised net of the amount of GST except where the GST incurred is not recoverable from the Australian Taxation Office ("ATO"), and is therefore recognised as part of the asset's cost or as part of the expense item. Receivables and payables are stated inclusive of GST. The net amount of GST recoverable from, or payable to, the ATO is included as part of receivables or payables in the Statement of Financial Position. Cash flows are presented in the Statement of Cash Flows on a gross basis and the GST component of cash flows arising from investing and financing activities, which is recoverable from, or payable to the taxation authority are classified as operating cash flows.

Continued

t) Financial instruments

Financial instruments are initially measured at cost on trade date, which includes transaction costs, when the related contractual rights or obligations exist. Subsequent to initial recognition these instruments are measured as set out below.

Financial assets at fair value through profit and loss

A financial asset is classified in this category if acquired principally for the purpose of selling in the short term, or if so designated by management and within the requirement of AASB139: Recognition and Measurement of Financial Instruments.

Loans and receivables

Loans and receivables are non-derivative financial assets with fixed or determinable payments that are not quoted in an active market and are stated at amortised cost using the effective interest rate method.

De-recognition of financial instruments

Financial assets

A financial asset (or, where applicable, a part of a financial asset or part of a group of similar financial assets) is derecognised when:

- the rights to receive cash flows from the asset have expired;
- the Group retains the right to receive cash flows from the asset, but has assumed an obligation to pay them in full without material delay to a third party under a 'pass-through' arrangement; or
- the Group has transferred its rights to receive cash flows from the asset and either
 - (a) has transferred substantially all the risks and rewards of the asset, or
 - (b) has neither transferred nor retained substantially all the risks and rewards of the asset, but has transferred control of the asset.

When the Group has transferred its rights to receive cash flows from an asset and has neither transferred nor retained substantially all the risks and rewards of the asset nor transferred control of the asset, the asset is recognised to the extent of the Group's continuing involvement in the asset. Continuing involvement that takes the form of a guarantee over the transferred asset is measured at the lower of the original carrying amount of the asset and the maximum amount of consideration received that the Group could be required to repay.

Financial liabilities

A financial liability is derecognised when the obligation under the liability is discharged or cancelled or expires. When an existing financial liability is replaced by another from the same lender on substantially different terms, or the terms of an existing liability are substantially modified, such an exchange or modification is treated as a de-recognition of the original liability and the recognition of a new liability, and the difference in the respective carrying amounts is recognised in profit or loss.

Impairment of financial assets

The Group assesses at each Statement of Financial Position date whether a financial asset or group of financial assets is impaired.

Financial assets carried at amortised cost

If there is objective evidence that an impairment loss on loans and receivables carried at amortised cost has been incurred, the amount of the loss is measured as the difference between the asset's carrying amount and the present value of estimated future cash flows (excluding future credit losses that have not been incurred) discounted at the financial asset's original effective interest rate (i.e. the effective interest rate computed at initial recognition). The carrying amount of the asset is reduced either directly or through use of an allowance account. The amount of the loss is recognised in profit or loss.



Continued

The Group first assesses whether objective evidence of impairment exists individually for financial assets that are individually significant, and individually or collectively for financial assets that are not individually significant. If it is determined that no objective evidence of impairment exists for an individually assessed financial asset, whether significant or not, the asset is included in a group of financial assets with similar credit risk characteristics and that group of financial assets is collectively assessed for impairment. Assets that are individually assessed for impairment and for which an impairment loss is or continues to be recognised are not included in a collective assessment of impairment.

If, in a subsequent period, the amount of the impairment loss decreases and the decrease can be related objectively to an event occurring after the impairment was recognised, the previously recognised impairment loss is reversed. Any subsequent reversal of an impairment loss is recognised in profit or loss, to the extent that the carrying value of the asset does not exceed its amortised cost at the reversal date.

Financial assets carried at cost

If there is objective evidence that an impairment loss has been incurred on an unquoted equity instrument that is not carried at fair value (because its fair value cannot be reliably measured), or on a derivative asset that is linked to and must be settled by delivery of such an unquoted equity instrument, the amount of the loss is measured as the difference between the asset's carrying amount and the present value of estimated future cash flows, discounted at the current market rate of return for a similar financial asset.

u) Contributed equity

Share capital

Ordinary shares are classified as equity. Incremental costs directly attributable to the issue of new shares or options are shown in equity as a deduction, net of tax, from the proceeds.

Other contributed equity

In accordance with *UIG 1052 Tax Consolidation Accounting*, additional contributed equity was recorded to recognise the transfer of tax liabilities from Vita Medical Limited to Vita Life Sciences Limited, being the parent of the Australian tax consolidated group at the relevant time. This event occurred prior to Cyclopharm acquiring its interests in the net assets of Vita Medical Limited.

As part of the restructure a subsidiary of Cyclopharm, Vita Medical Australia Pty Ltd acquired all the assets, liabilities and business from Vita Medical Limited, the former group parent.

With effect from 31 May 2006, Cyclopharm also acquired 100% of the other group operating subsidiaries from the ultimate holding company, Vita Life Sciences Limited. Accordingly, the group comprises Cyclopharm and the following wholly owned subsidiaries:

- Cyclomedica Australia Pty Ltd (formerly Vita Medical Australia Pty Ltd)
- Cyclomedica Ireland Ltd (formerly Vitamedica Europe Ltd)
- Cyclomedica Europe Ltd
- Cyclomedica Canada Limited (formerly Vita Medical Canada Ltd)
- Cyclomedica Germany GmbH
- Allrad 28 Pty Ltd
- Allrad 29 Pty Ltd

These entities collectively comprise the medical diagnostic equipment and associated consumables business formerly operated as the Vita Medical Group – now known as the Cyclopharm Group. The transaction has been accounted for as a 'reverse acquisition' as defined in AASB 3 Business Combinations whereby Cyclopharm is the legal parent and Cyclomedica Australia Pty Limited is the financial parent, which for accounting purposes is deemed to be the acquirer.

The consideration for the minority interests of the controlled entities and costs of acquisition have been charged to other contributed equity in accordance with AASB 127 Consolidated and Separate Financial Statements.

Continued

v) Earnings per share

Basic earnings per share

Basic earnings per share is determined by dividing the net profit/(loss) after income tax attributable to members of the Company by the weighted average number of ordinary shares outstanding during the financial year. Where a change in the number of ordinary shares on issue without a corresponding change in recognised resources during the year the number of ordinary shares for all periods presented are correspondingly adjusted as if the event had occurred at the beginning of the earliest period presented.

Diluted earnings per share

Diluted earnings per share adjusts the figures used in the determination of basic earnings per share to take into account the after income tax effect of interest and other financing costs associated with dilutive potential ordinary shares and the weighted average number of shares assumed to have been issued for no consideration in relation to dilutive potential ordinary shares. Where a change in the number of ordinary shares on issue without a corresponding change in recognised resources during the year the number of ordinary shares for all periods presented are correspondingly adjusted as if the event had occurred at the beginning of the earliest period presented.

3. Segment Reporting

The Group's primary segment reporting format is business segments as the Group's risks and returns are affected predominantly by differences in the products and services produced. The Group's secondary segment is geographical.

The operating businesses are organised and managed separately according to the nature of the products and services provided, with each segment representing a strategic business unit that offers different products and serves different markets.

The Technegas segment is a supplier of diagnostic equipment and consumables used by physicians in the detection of pulmonary embolism.

The Molecular Imaging segment will produce radiopharmaceuticals to be used by physicians in the detection of cancer, neurological disorders and cardiac disease.

Transfer prices between business segments are set on an arm's length basis in a manner similar to transactions with third parties. Segment revenue, segment expense and segment result include transfers between business segments. Those transfers are eliminated on consolidation.

Business segments

The tables under the heading business segments present revenue and profit information and certain asset and liability information regarding business segments for the years ended 31 December 2009 and 31 December 2008.

Geographical segments

The tables under the heading geographical segment present revenue and profit information and certain asset and liability information regarding geographical segments for the years ended 31 December 2009 and 31 December 2008.



3. Segment Reporting continued

Business Segments

Consolidated	Technegas	Molecular Imaging	Total
For the period ended 31 December 2009	\$	\$	\$
Revenue			
Sales to external customers	11,098,579	_	11,098,579
Finance revenue	22,285	70,901	93,186
Other revenue	2,403,090	_	2,403,090
Total revenue	13,523,954	70,901	13,594,855
Result			
Profit / (loss) before tax and finance costs	2,955,015	(250,011)	2,705,004
Finance costs	(136,759)	(744)	(137,503)
Profit / (Loss) before income tax	2,818,256	(250,755)	2,567,501
Income tax expense	(523,011)	_	(523,011)
Profit / (Loss) after income tax	2,295,245	(250,755)	2,044,490
Assets and liabilities			
Segment assets	13,452,842	6,191,569	19,644,411
Segment liabilities	(3,583,244)	(2,132,526)	(5,715,770)
Other segment information			
Impairment write downs	(691,705)	_	(691,705)
Depreciation and amortisation	(450,229)	_	(450,229)
Consolidated	Technegas	Molecular Imaging	Total
For the period ended 31 December 2008	\$	\$	\$
Revenue			
Sales to external customers	10,888,269	_	10,888,269
Finance revenue	34,788	14,589	49,377
Other revenue	52,852	_	52,852
Total revenue	10,975,909	14,589	10,990,498
Result			
Profit / (loss) before tax and finance costs	2,450,166	(299,731)	2,150,435
Finance costs	(250,277)	(3,684)	(253,961)
Profit / (Loss) before income tax	2,199,889	(303,415)	1,896,474
Income tax expense	(191,214)	_	(191,214)
Profit / (Loss) after income tax	2,008,675	(303,415)	1,705,260
Assets and liabilities			
Segment assets	13,375,253	4,588,017	17,963,270
Segment liabilities	(2,948,439)	(1,804,030)	(4,752,469)
Other segment information			
Impairment write downs	(140,000)	_	(140,000)
Depreciation and amortisation	(331,184)		(331,184)

Continued

3. Segment Reporting continued

Geographical Segment

Consolidated	Asia Pacific	Europe	Canada	Other	Total
For the year ended 31 December 2009	\$	\$	\$	\$	\$
Revenue					
Sales to external customers	1,886,030	7,309,497	1,734,492	168,560	11,098,579
Finance revenue	89,994	3,192	_	_	93,186
Other revenue	2,403,090	_	_	_	2,403,090
Total segment revenue	4,379,114	7,312,689	1,734,492	168,560	13,594,855
Assets and liabilities					
Segment assets	13,858,482	5,210,112	575,817	_	19,644,411
Segment liabilities	(5,082,328)	(531,659)	(101,783)	_	(5,715,770)
Consolidated	Asia Pacific	Europe	Canada	Other	Total
For the year ended 31 December 2008	\$	\$	\$	\$	\$
Revenue					
Sales to external customers	1,697,126	7,515,940	1,614,409	60,794	10,888,269
Finance revenue	49,088	289	_	_	49,377
Total segment revenue	1,746,214	7,516,229	1,614,409	60,794	10,937,646
· · · · · · · · · · · · · · · · · · ·					
Assets and liabilities					
Assets and liabilities Segment assets	10,323,946	6,701,320	938,004	_	17,963,270



4. Revenues and Expenses

			Consolidated		Parent
		2009	2008	2009	2008
		\$	\$	\$	\$
Revenue					
Sales revenue		11,098,579	10,888,269	_	_
Finance revenue		93,186	49,377	70,901	14,589
Other Revenue					
Management Fees		_	_	436,727	524,320
Realised foreign exchange gains		389,249	52,852	354,647	_
Clinquest settlement proceeds		2,013,841	_	2,013,841	_
Total other revenue		2,403,090	52,852	2,805,215	524,320
Expenses					
a) Cost of materials and manufacturing					
Cost of materials and manufacturing		2,546,484	2,531,571		_
b) Finance costs					
Interest paid on loans from external parties		137,503	253,961	125,028	237,584
c) Depreciation and amortisation					
Depreciation of plant and equipment		398,671	284,408	_	_
Depreciation of leasehold improvements		6,241	6,220	_	_
Amortisation of intangibles		45,317	40,556	_	_
		450,229	331,184		_
d) Research & development					
Research costs		39,728	35,989	_	_
		39,728	35,989	_	_
e) Employee benefits expense					
Salaries and wages		3,207,153	3,091,500	90,613	197,426
Non-Executive Director fees and consultant costs		156,548	105,807	89,611	90,653
Share-based payments expense	23a	74,283	70,023	74,283	70,023
		3,537,984	3,267,330	254,507	358,102
) Administration expense					
Legal and Professional costs		1,581,287	802,987	997,166	370,627
Office and facility costs		736,873	534,534	71,512	69,406
Travel and motor vehicle costs		557,085	506,372	11,648	8,705
		2,875,245	1,843,893	1,080,326	448,738
) OII					
g) Otner expenses					
g) Other expenses Write down of capitalised FDA development cost		691,705	_	_	_
		691,705 92,629	— 177,871	_	_

Continued

5. Income Tax

		Consolidated		Parent
	2009	2008	2009	2008
	\$	\$	\$	\$
Current income tax (expense) / benefit	(563,249)	(59,593)	(424,877)	196,330
Deferred tax (expense) / benefit	40,238	(131,621)	(22,574)	(21,087)
Income tax reported in income statement	(523,011)	(191,214)	(447,451)	175,243
A reconciliation income tax benefit / (expense) applicable to accounting profit before income tax at the statutory income tax rate to income tax expense at the Group's effective income tax rate is as follows:				
Accounting profit / (loss) before income tax	2,567,501	1,896,474	1,416,255	(654,433)
Statutory income tax rate of 30%	(770,250)	(568,942)	(424,877)	196,330
Expenditure not allowable for income tax purposes	(1,218)	(883)	(289)	(80)
Share based payments for which no deduction is obtained	(22,285)	(21,007)	(22,285)	(21,007)
Effects of lower rates on overseas income	207,001	509,349	_	_
Tax expense offset against carry forward tax losses	_	(104,268)	_	_
Tax losses not recognised in foreign subsidiaries	63,741	(5,463)		
Total income tax (expense) / benefit	(523,011)	(191,214)	(447,451)	175,243
Effective income tax rate	(20.4%)	(10.1%)	(31.6%)	(26.8%)
Current tax liabilities				
Current income tax (receivable) / liability	174,039	5,071	_	_
Deferred tax assets / liabilities				
Deferred tax assets and liablities relate to the following:				
Deferred tax assets from temporary differences on:				
Provisions	154,629	121,817	1,950	1,950
Tax losses applied in current year	(447,450)	_	(447,450)	_
Tax losses of parent entity brought to account	384,768	384,768	384,768	384,768
Tax losses / (payable) transferred from Australian subsidiaries	(117,850)	104,268	236,929	146,564
Adjustment to recognise deferred tax asset arising from share issue costs	25,901	155,246	25,901	155,246
Transfer of deferred tax liability	_	(771,625)	_	_
Other	2	5,526	(43,689)	(70,198)
Total deferred tax assets	_	_	158,409	618,330
Deferred tax liabilities from temporary differences on:				
Capitalised expenditure	367,304	50,232	716,976	821,856



Continued

6. Net Tangible Assets and Earnings Per Share

Net Tangible Assets per share

		Consolidated
	2009	2008
	\$	\$
Net assets per share	0.08	0.09
Net tangible assets per share	0.07	0.07
	Number	Number
Weighted average number of ordinary shares for net assets per share	171,012,616	141,876,726
Net assets	13,928,641	13,210,801
Net tangible assets	11,506,974	10,416,948

Earnings per share

		Consolidated
	2009	2008
	cents	cents
	\$	\$
Basic earnings per share for continuing operations	1.20	1.20
Basic earning per share	1.20	1.20
Diluted earnings per share	1.20	1.20
	Number	Number
Weighted average number of ordinary shares for basic earnings per share	171,012,616	141,876,726
Earnings used to calculate basic earnings per share	2,044,490	1,705,260
Earnings used to calculate diluted earnings per share	2,044,490	1,705,260

7. Cash and Cash Equivalents

		Consolidated	Par		
	2009	2008	2009	2008	
	\$	\$	\$	\$	
Cash at bank and in hand	4,612,205	4,206,271	2,886,619	2,669,372	
Total cash and cash equivalents	4,612,205	4,206,271	2,886,619	2,669,372	
Cash at bank and in hand earns interest at floating					
rates based on daily bank deposit rates. The fair value of cash equivalents is \$4,612,205 (2008: \$4,206,271).					
Reconciliation of Cash Flow Statement	2009	2008	2009	2008	
For the purposes of the Cash Flow Statement, cash and cash equivalents comprise the following:					
Cash at bank and in hand	4,612,205	4,206,271	2,886,619	2,669,372	
	4,612,205	4,206,271	2,886,619	2,669,372	
a) Reconciliation of net profit / (loss) after tax to net cash flows from operations					
Net profit / (loss) after tax	2,044,490	1,705,260	968,804	(479,190	
Adjustments for non-cash income and expense items					
Depreciation	404,912	290,628	_	_	
Amortisation	45,317	40,556	_	_	
mpairment writedown	(691,705)	(141,738)	_	_	
Movement in equity	325,957	_	_	_	
Movement provision for doubtful debts	_	(375,188)	_	_	
Movement provision for employee benefits	113,522	66,694	_	_	
Movement in foreign exchange	_	766,278	_	_	
Movement in employee benefits reserve	74,283	70,023	74,283	70,023	
Movement in other provisions	24,609	(19,514)	(6,500)	(6,500	
	2,341,385	2,402,999	1,036,587	(415,667	
ncrease / decrease in assets and liabilities					
(Increase) / decrease in receivables	812,099	(783,997)	886,545	(1,073,220	
(Increase) / decrease in inventories	(387,626)	(507,292)	_	_	
Increase) / decrease in other receivables	255,250	(8,227)	_	_	
Increase) / decrease in deferred tax assets	616,379	(237,126)	_	51,802	
ncrease / (decrease) in related party loans	_	_	373,168	(821,389	
ncrease / (decrease) in creditors	339,130	308,086	(12,877)	(68,242	
ncrease / (decrease) in current tax liabilities	168,968	5,071	_	_	
ncrease / (decrease) in deferred tax liabilities	(454,552)	306,514	_	_	
Net cash from operating activities	3,691,033	1,486,028	2,283,423	(2,326,716	



Continued

8. Trade and Other Receivables

		Consolidated		
	2009	2008	2009	2008
	\$	\$	\$	\$
Current				
Trade receivables, third parties	3,590,705	4,402,804	_	_
	3,590,705	4,402,804	_	_
Related party receivable	_	_	197,250	1,071,123
Other receivables	690,664	324,273	10,523	23,195
Total trade and other receivables	4,281,369	4,727,077	207,773	1,094,318
Non-current				
Loans to related parties	_	_	5,794,748	3,746,699
Total other receivables	_	_	5,794,748	3,746,699

Terms and conditions

Terms and conditions relating to the above financial instruments

- a. Trade receivables are non-interest bearing and generally on 30 and 60 day terms.
- b. Other debtors are non-interest bearing and have repayment terms between 30 and 90 days.
- c. Related party details are set out in the Note 19 Related party disclosures, controlled entities.

9. Inventories

		Consolidated		Parent	
	2009	2008	2009	2008	
	\$	\$	\$	\$	
Raw materials at cost	853,415	924,729	_	_	
Finished goods at lower of costs or net realisable value	2,389,577	1,903,637	_	_	
	3,242,992	2,855,366	_	_	

10. Property, Plant and Equipment

Year ended 31 December 2009	Land and buildings	Leasehold improvements	Plant and Equipment	Leased Plant and Equipment	Capital Work in Progress	Total
Consolidated	\$	\$	\$	\$	\$	\$
1 January 2009						
at written down value	161,500	23,945	1,165,043	_	1,375,346	2,725,834
Additions	_	1,927	134,135	_	2,770,041	2,906,103
Disposals / Transfers	_	_	(174,074)	_	_	(174,074)
Depreciation for the year	_	(6,241)	(398,671)	_	_	(404,912)
31 December 2009						
at written down value	161,500	19,631	726,433	_	4,145,387	5,052,951
1 January 2009						
Cost value	161,500	206,189	2,796,499	114,049	1,375,346	4,653,583
Accumulated depreciation		(182,244)	(1,631,456)	(114,049)	_	(1,927,749)
Net carrying amount	161,500	23,945	1,165,043	_	1,375,346	2,725,834
31 December 2009						
Cost value	161,500	208,116	2,527,570	114,049	4,145,387	7,156,622
Accumulated depreciation	_	(188,485)	(1,801,137)	(114,049)	_	(2,103,671)
Net carrying amount	161,500	19,631	726,433	_	4,145,387	5,052,951

The asset class Capital Work in Progress relates solely to the development of the PET Facility at Macquarie University Hospital, New South Wales. Development costs of \$ 2,770,042 (2008: \$ 1,317,178) incurred in the current year were capitalised.

Year ended	Land and	Leasehold	Plant and	Leased Plant	Capital Work	Total
31 December 2008	buildings	improvements	Equipment	and Equipment	in Progress	Total
Consolidated	\$	\$	\$	\$	\$	\$
1 January 2008						
at written down value	161,500	30,165	781,737	_	_	973,402
Additions / Transfers	_	_	817,836	_	1,375,346	2,193,182
Disposals / Transfers	_	_	(150,122)	_	_	(150,122)
Depreciation for the year	_	(6,220)	(284,408)	_	_	(290,628)
31 December 2008						
at written down value	161,500	23,945	1,165,043	_	1,375,346	2,725,834
1 January 2008						
Cost value	161,500	206,189	1,978,663	114,049	_	2,460,401
Accumulated depreciation	_	(176,024)	(1,196,926)	(114,049)	_	(1,486,999)
Impairment	_	_	_	_	_	_
Net carrying amount	161,500	30,165	781,737	_	_	973,402
31 December 2008						
Cost value	161,500	206,189	2,796,499	114,049	1,375,346	4,653,583
Accumulated depreciation	_	(182,244)	(1,631,456)	(114,049)	_	(1,927,749)
Net carrying amount	161,500	23,945	1,165,043	_	1,375,346	2,725,834



11. Investments in Subsidiaries

	(Consolidated		Parent
	2009	2008	2009	2008
	\$	\$	\$	\$
Investments in controlled entities at cost	_	_	6,122,017	6,122,017
Total investments	_	_	6,122,017	6,122,017

Refer to Note 19 for details of subsidiary names, locations and ownership interests.

12. Intangible Assets

	Intellectual Property	Technegas Development	FDA Development	Total
Consolidated	\$	\$	\$	\$
Balance at				
1 January 2009	103,184	192,636	2,498,033	2,793,853
Arising during the year	21,496	_	343,340	364,836
Amortisation	(14,597)	(30,720)	_	(45,317)
Impairment write down	_	_	(691,705)	(691,705)
Balance at				
31 December 2009	110,083	161,916	2,149,668	2,421,667
31 December 2009				
Non-Current	110,083	161,916	2,149,668	2,421,667
Total	110,083	161,916	2,149,668	2,421,667
31 December 2008				
Non-Current	103,184	192,636	2,498,033	2,793,853
Total	103,184	192,636	2,498,033	2,793,853

The recoverable amount of FDA and Technegas development costs been assessed using a discounted cash flow methodology forecasting three years of pre-tax cash flows.

 $The following \ describes \ each \ key \ assumption \ on \ which \ management \ has \ based \ its \ value \ in \ use \ calculations:$

- (a) Three year pre tax cash flow projections, based upon management approved budgets and growth rates covering a one year period, with the subsequent periods based upon management expectations of growth excluding the impact of possible future acquisitions, business improvement capital expenditure and restructuring.
- (b) The discount factor used was 15% in 2009 (2008: 12.5%).
- (c) The Directors have concluded that the recoverable amount of the FDA development costs and other intangibles exceed their carrying value.
- (d) Following the settlement with Clinquest Inc, the Company's former adviser to obtain approval to sell Technegas in the United States the Director's have assessed the portion of the FDA Development asset class relating to Clinquest Inc as impaired and consequently wrote down \$691,705 during the year.

Continued

13. Trade and other payables

	Consolidated			Parent
	2009	2008	2009	2008
	\$	\$	\$	\$
Trade payables, third parties	1,414,254	915,318	66,480	29,357
Other payables and accruals	485,899	645,705	_	50,000
Total trade and other payables	1,900,153	1,561,023	66,480	79,357

Terms and conditions

Terms and conditions relating to the above financial instruments:

- (i) Trade payables are non-interest bearing and are normally settled on 30-60 day terms.
- (ii) Other payables and accruals are non-interest bearing and have an average term of 4 months.
- (iii) The non-interest bearing loan, related party loan is payable when called upon.

 Related party details are set out in the Note 19 Related party disclosures, controlled entities.



14. Interest Bearing Loans and Borrowings

	Consolidated			Parent
	2009	2008	2009	2008
	\$	\$	\$	\$
Current				
Bank loan - secured	1,757,350	_	1,757,350	_
Total interest bearings loans and borrowings (current)	1,757,350	_	1,757,350	_
Non-current				
Bank loan - secured	975,900	2,733,250	975,900	2,733,250
Interest bearing loans and borrowings (non-current)	975,900	2,733,250	975,900	2,733,250
Total interest bearings loans and borrowings	2,733,250	2,733,250	2,733,250	2,733,250

a) Financing facilities available:

At reporting date, the following financing facilities had been negotiated and were available:

		Consolidated			Parent
		2009	2008	2009	2008
	Notes	\$	\$	\$	\$
Total facilities available:					
secured bank loans, third party		6,450,000	6,450,000	6,450,000	6,450,000
		6,450,000	6,450,000	6,450,000	6,450,000
Facilities used at reporting date:					
secured bank loans, third party	14	2,733,250	2,733,250	2,733,250	2,733,250
		2,733,250	2,733,250	2,733,250	2,733,250
Facilities unused at reporting date:					
secured bank loans, third party		3,716,750	3,716,750	3,716,750	3,716,750
		3,716,750	3,716,750	3,716,750	3,716,750
Total facilities		6,450,000	6,450,000	6,450,000	6,450,000
Facilities used at reporting date:		(2,733,250)	(2,733,250)	(2,733,250)	(2,733,250)
Facilities unused at reporting date:		3,716,750	3,716,750	3,716,750	3,716,750

(b) Secured Bank Loans

- (i) Cyclopharm has an amortising bank bill facility provided by the National Australia Bank of \$1.35 million. The entirety of the facility must be repaid by 31 July 2011. The facility is secured by a first registered mortgage debenture over Cyclopharm Limited and a guarantee and indemnity for \$6,450,000 from Cyclomedica Australia Pty Ltd, CycloPET Pty Ltd, Allrad No. 28 Pty Ltd and Allrad No. 29 Pty Ltd. Supported by Fixed and Floating Charge and First Registered Debenture charges over these companies.
- (ii) Cyclopharm has a 15 month multi-option facility (MOF) provided by the National Australia Bank for \$5.1 million. The facility was renewed in February 2010. The facility is secured by a first registered mortgage debenture over Cyclopharm Limited and a guarantee and indemnity for \$6,450,000 from Cyclomedica Australia Pty Ltd, CycloPET Pty Ltd, Allrad No. 28 Pty Ltd and Allrad No. 29 Pty Ltd. Supported by Fixed and Floating Charge and First Registered Debenture charges over these companies.

Continued

15. Provisions

				Parent	
	Employee Entitlements	Other	Total	Other	Total
Consolidated	\$	\$	\$	\$	\$
Balance at 1 January 2009	349,393	53,500	402,893	53,500	53,500
Arising during the year	186,224	127,505	313,729	47,000	47,000
Utilised	(72,702)	(102,896)	(175,598)	(53,500)	(53,500)
Balance at 31 December 2009	462,915	78,109	541,024	47,000	47,000
31 December 2009					
Current	420,174	78,109	498,283	47,000	47,000
Non-Current	42,741	_	42,741		_
Total	462,915	78,109	541,024	47,000	47,000
Number of employees					
Number of employees at year end	23			2	
31 December 2008				-	
Current	318,034	53,500	371,534	53,500	53,500
Non-Current	31,359	_	31,359		_
Total	349,393	53,500	402,893	53,500	53,500
Number of employees					
Number of employees at year end	35			2	

Consolidated

Other provisions consist of year-end audit fees provisions of \$47,000 (2008: \$53,500) and other provisions of \$31,109 (2008: \$0).

Parent

Other provisions consist solely of year-end audit fees provisions of \$47,000 (2008: \$53,500).



Continued

16. Contributed Equity

					Consolidated		Parent
		2009	2008	2009	2008	2009	2008
	Notes	Number	Number	\$	\$	\$	\$
Issued and paid up capital							
Ordinary shares	(a)	171,112,616	171,112,616	16,422,066	16,422,066	11,289,438	11,289,438
Other contributed equity	(b)	_	_	(5,333,158)	(5,295,658)	_	_
Total issued and paid up capital		171,112,616	171,112,616	11,088,908	11,126,408	11,289,438	11,289,438
Ordinary shares							
(a) Issued and paid up capital							
Balance at the beginning of the period		171,112,616	138,712,616	16,422,066	13,349,740	11,289,438	8,217,11
Issue of 31,800,000 shares at \$0.10	(i)	_	31,800,000	_	3,180,000	_	3,180,00
Capital raising costs	(ii)	_	_	_	(107,674)	_	(107,674
Issue of shares to directors and employees	(iii)	_	1,500,000	_	_	_	_
Cancelation of shares to directors and employees	(iv)	_	(900,000)	_	_	_	-
Balance at end of period		171,112,616	171,112,616	16,422,066	16,422,066	11,289,438	11,289,438
(b) Other contributed equity							
Balance at the beginning of the period		_	_	(5,295,657)	(5,295,658)	_	_
Acquisition of minority interests in controlled entities		_	_	(37,501)	_	_	_
Balance at end of period		_	_	(5,333,158)	(5,295,658)	_	_

- (i) On 28 November 2008, Cyclopharm allotted 31,800,000 rights issue shares to shareholders in relation to the 1:4.4 non-renounceable rights issue.
- (ii) In the prior year the total of costs relating to non-renounceable rights issue was \$107,674.
- (iii) On 3 June 2008, 1,400,000 LTIP Shares were issued to Mr James McBrayer upon appointment as Cyclopharm's Managing Director via a non-recourse loan. A further 100,000 shares were issued to other employees on 7 February 2008.
- (iv) On 3 June 2008, 900,000 LTIP shares held by Mr John Sharman the former Managing Director were cancelled along with the corresponding non-recourse loan (not accounted for the in the Financial Statements). A further 100,000 shares previously issued to other employees were cancelled.
- (v) An adjustment was made to the prior period opening balances to recognise a deferred tax asset arising from share issue costs (accounted for directly in equity) of \$259,006. For further detail refer to Note 24.

Ordinary shares have the right to receive dividends as declared and, in the event of winding up the Company, to participate in the proceeds from the sale of all surplus assets in proportion to the number of and amounts paid up on shares held. Ordinary shares entitle their holder to one vote, either in person or by proxy, at a meeting of the Company.

Continued

Contributed Equity continued

When managing capital, management's objective is to ensure the entity continues as a going concern as well as to maintain optimal returns for shareholders and benefits for other stakeholders. Management also aims to maintain a capital structure that ensures the lowest cost of capital available to the entity.

Management constantly assess the capital structure to take advantage of favourable costs of capital and/or high returns on assets. As the market in continually changing, management may issue dividends to shareholders, issue new shares, increase its short or long term borrowings or sell assets to reduce borrowings.

The Directors did not declare a dividend during the financial year ended 31 December 2009.

Management monitor capital through the gearing ratio (net debt/total capital). Management aim to ensure that the Group's gearing ratio does not exceed 45%. The Group has satisfied its year-end externally imposed capital requirements of its banking facilities detailed in Note 14 (b).

			Parent		
		2009	2008	2009	2008
	Notes	\$	\$	\$	\$
Total interest bearing loans and borrowings	14	2,733,250	2,733,250	2,733,250	2,733,250
Less cash and cash equivalents	7	(4,612,205)	(4,206,271)	(2,886,619)	(2,669,372)
Net (cash) / debt		(1,878,955)	(1,473,021)	(153,369)	63,878
Total equity		13,928,641	13,210,801	11,605,860	10,562,773
Gearing ratio*		(13.5%)	(11.2%)	(1.3%)	0.6%

^{*} A negative ratio denotes that net cash exceeded net borrowings at the reporting date.

17. Financial Risk Management Objectives

The Group's principal financial instruments comprise receivables, payables, bank loans and overdrafts and cash and short-term deposits. The Group manages its exposure to key financial risks, including interest rate and currency risk in accordance with the Group's financial risk management policy. The objective of the policy is to support the delivery of the Group's financial targets while protecting future financial security.

The Group uses different methods to measure and manage different types of risks to which it is exposed. These include monitoring levels of exposure to interest rate, foreign exchange risk and assessments of market forecasts for interest rate, foreign exchange and commodity prices. Ageing analysis and monitoring of specified credit allowances are undertaken to manage credit risk, liquidity risk is monitored through the development of future rolling cash flow forecasts.

The Board review and agrees policies for managing each of these risks as summarised below.

Primary responsibility for identification and control of financial risks rests with the Audit and Risk Management Committee under the authority from the Board. The Board reviews and agrees policies for managing each of the risks identified below, including for interest rate risk, credit allowances and cash flow forecast projections. It is, and has been throughout the period under review, the Group's policy that no trading in financial instruments shall be undertaken.

Details of the significant accounting policies and methods adopted, including the criteria for recognition, the basis of measurement and the basis on which income and expenses are recognised, in respect of each class of financial asset, financial liability and equity instrument are disclosed in Note 2.



17. Financial Risk Management Objectives continued

a) Interest rate risk

The Group's exposure to the risk of changes in market interest rates relates primarily to the Group's long term debt obligations with a floating interest rate. The Group's policy is to manage its interest cost using a mix of fixed and variable rate debt. The Group constantly analyses its interest rate exposure. Within this analysis consideration is given to potential renewals of existing positions, alternative financing, positions and the mix of fixed and variable interest rates.

The following sensitivity analysis is based on the interest rate risk exposures in existence at the Statement of Financial Position date.

At 31 December 2009, if interest rates had moved, as illustrated in the table below, with all other variables held constant, pre tax profit would have been affected as follows:

			Parent		
		2009	2008	2009	2008
	Notes	\$	\$	\$	\$
Judgements of reasonably possible movements:					
Profit / (loss) before income tax					
+1.0% (100 basis points)		(27,333)	(21,224)	(27,333)	(21,224)
+0.5% (50 basis points)		13,666	10,612	13,666	10,612

The movements in profit are due to possible higher or lower interest costs from variable rate debt and cash balances.

At balance date, the Group had the following mix of financial assets and liabilities exposed to variable interest rate risk:

Consolidated	١	Weighted average	Non interest	Floating	Fixed intere	st maturing in	More than	Total
Year ended 31 December 2009	Note	interest rate %	bearing	interest rate	1 year or less	1 to 5 years	5 years	
Financial Assets								
Cash and cash equivalents	7	4.00%	_	4,612,205	_	_	_	4,612,205
Trade and other receivables	8	n/a	4,281,369	_	_	_	_	4,281,369
Total Financial Assets			4,281,369	4,612,205	_	_	_	8,893,574
Financial Liabilities								
Trade payables, third parties	13	n/a	1,900,153	_	_	_	_	1,900,153
Secured bank loans, third party	14	5.83%	_	_	1,757,350	975,900	_	2,733,250
Employee entitlements	15	n/a	462,915	_	_	_	_	462,915
Total Financial Liabilities			2,363,068	_	1,757,350	975,900	_	5,096,318
Net exposure			1,918,301	4,612,205	(1,757,350)	(975,900)	_	3,797,256
Consolidated	\	Weighted average	Non interest	Floating	Fixed intere	st maturing in	More than	Total
Consolidated Year ended 31 December 2008	Note	Weighted average interest rate %	Non interest bearing	Floating interest rate	Fixed intere	st maturing in 1 to 5 years	More than 5 years	Total
						•		Total
Year ended 31 December 2008						•		Total 4,206,271
Year ended 31 December 2008 Financial Assets	Note	interest rate %		interest rate		•		
Year ended 31 December 2008 Financial Assets Cash and cash equivalents	Note 7	interest rate % 0.25%	bearing	interest rate	1 year or less	•		4,206,271
Year ended 31 December 2008 Financial Assets Cash and cash equivalents Trade and other receivables	Note 7	interest rate % 0.25%	bearing 4,727,077	4,206,271	1 year or less	•		4,206,271 4,727,077
Year ended 31 December 2008 Financial Assets Cash and cash equivalents Trade and other receivables Total Financial Assets	Note 7	interest rate % 0.25%	bearing 4,727,077	4,206,271	1 year or less	•		4,206,271 4,727,077
Year ended 31 December 2008 Financial Assets Cash and cash equivalents Trade and other receivables Total Financial Assets Financial Liabilities	7 8	interest rate % 0.25% n/a	bearing 4,727,077 4,727,077	4,206,271	1 year or less	•		4,206,271 4,727,077 8,933,348
Year ended 31 December 2008 Financial Assets Cash and cash equivalents Trade and other receivables Total Financial Assets Financial Liabilities Trade payables, third parties	7 8 13	0.25% n/a	bearing 4,727,077 4,727,077	4,206,271	1 year or less	1 to 5 years		4,206,271 4,727,077 8,933,348 1,561,023
Year ended 31 December 2008 Financial Assets Cash and cash equivalents Trade and other receivables Total Financial Assets Financial Liabilities Trade payables, third parties Secured bank loans, third party	7 8 13 14	0.25% n/a n/a 7.72%	4,727,077 4,727,077 1,561,023	4,206,271 4,206,271 4,206,271	1 year or less — — — — — —	1 to 5 years		4,206,271 4,727,077 8,933,348 1,561,023 2,733,250

Continued

17. Financial Risk Management Objectives continued

(b) Credit risk

Credit risk arises from the financial assets of the Group, which comprise cash and cash equivalents and trade and other receivables. The Group's exposure to credit risk arises from potential default of the counter party, with a maximum exposure equal to the carrying amount of these instruments. Exposure at balance date is addressed in each applicable note.

The Group does not hold any credit derivatives to offset its credit exposure.

The Group trades only with recognised, creditworthy third parties and as such collateral is not requested nor is it the Group's policy to scrutinise its trade and other receivables. It is the Group's policy that all customers who wish to trade on credit terms are subject to credit verification procedures such as reviewing their industry reputation, financial position and credit rating. In addition, receivable balances are monitored on an ongoing basis with the result that the Group's exposure to bad debts is constantly managed.

There are no significant unprovided concentrations of credit risk within the Group.

(c) Liquidity risk

The Group's objective is to maintain a balance between continuity of funding and flexibility through the use of bank overdrafts and bank loans.

The Group's policy is to monitor the maturity of borrowings at all times. At 31 December 2009, 64% of the Group's debt will mature in less than one year (2008: 0%) however the majority of these facilities are in the process of renewal to extend the maturity dates.

Refer to the table below the heading 17 (a) Cash flow interest rate risk which reflects all contractually fixed pay-offs for settlement of financial liabilities and collection of financial assets. Trade payables and other financial liabilities generally originate from the financing of assets used in our ongoing operations such as investments in working capital eg inventories and trade receivables and investment in property plant and equipment. These assets are considered in the Group's overall liquidity risk. To monitor existing financial assets and liabilities as well as to enable an effective controlling of future risks, Cyclopharm monitors its Group's expected settlement of financial assets and liabilities on an ongoing basis.

The Group monitors rolling forecast of liquidity reserves on the basis of expected cash flow. At balance date the Group has \$3,716,750 (2008: \$3,716,750) in unused credit facilities available for use

		Less than 6 months	6 months to 1 year	1 year to 5 years	Greater than 5 years	Total
Consolidated	Note		\$	\$	\$	
Year Ended 31 December 2009						
Trade payables, third parties	13	1,900,153	_	_	_	1,900,153
Secured bank loans, third party	14	_	1,757,350	975,900	_	2,733,250
Year Ended 31 December 2008						
Trade payables, third parties	13	1,561,023	_	_	_	1,561,023
Secured bank loans, third party	14	_	_	2,733,250	_	2,733,250

d) Commodity price risk

The Group's exposure to commodity price risk is minimal.



17. Financial Risk Management Objectives continued

(e) Foreign currency risk

As a result of significant investment operations in Europe, the Group's Statement of Financial Position can be affected significantly by movements in the EURO / A\$ exchange rates. The Group does not hedge this exposure.

The Group also has transactional currency exposures. Such exposure arises from sales or purchases by an operating unit in currencies other than the unit's functional currency. Approximately 85% (2008: 84%) of the Group's sales are denominated in currencies other than the functional currency of the operating unit making the sale, whilst approximately 51% (2008: 65%) of costs are denominated in the unit's functional currency.

At 31 December 2009, the Group had the following financial instrument exposure to foreign currency fluctuations:

		Consolidated		Parent
	2009	2008	2009	2008
	\$	\$	\$	\$
United States dollars				
Amounts payable	25,064	343,880	_	_
Amounts receivable	103,098	58,917	_	_
Euros				
Amounts payable	223,259	166,671	_	_
Amounts receivable	2,881,680	3,613,941	_	_
Canadian dollars				
Amounts payable	4,457	_	_	_
Amounts receivable	351,148	458,852	_	_
Net Exposure	(3,083,146)	(3,621,159)	_	_

Management believe the balance date risk exposures are representative of the risk exposure inherent in the financial instruments.

Fair values

All of the Group's financial instruments recognised in the Statement of Financial Position have been assessed as at fair values.

Foreign currency sensitivity

Currency risk is measured using sensitivity analysis. A portion of Cyclopharm's receivables and payables are exposed to movements in the values of those currencies relative to the Australian dollar. Cyclopharm management have determined that it is not cost effective to hedge against foreign currency fluctuations.

Cyclopharm is exposed to US Dollars (USD) and European Euro (Euro) movements. The following table details Cyclopharm's sensitivity to a 10% change in the Australian dollar against respective currencies with all other variables held constant as at reporting date for unhedged foreign exposure risk. A positive number indicates an increase in net profit/equity.

A sensitivity has been selected as this is considered reasonable given the current level of exchange rates and the volatility observed on a historic basis and market expectation for future movement.

Continued

17. Financial Risk Management Objectives continued

		Parent		
	Increase in AUD of 10%	Decrease in AUD of 10% \$	Increase in AUD of 10%	Decrease in AUD of 10%
Euro	Ψ		<u> </u>	•
31 December 2009				
Net profit	(562,378)	707,572	_	_
Equity increase/(decrease)	(562,378)	707,572	_	_
31 December 2008				
Net profit	(509,351)	622,538	_	_
Equity increase/(decrease)	(509,351)	622,538	_	_

18. Commitments

(a) Operating lease commitments

Future minimum rentals payable under non-cancellable operating leases are as follows:

		Consolidated				
	2009	2008	2009	2008		
	\$	\$	\$	\$		
Operating Lease Commitments						
Minimum lease payments						
Due not later than one year	252,210	170,266	_	_		
Due later than 1 year & not later than 5 years	1,540,012	649,356	_	_		
More than 5 years	1,002,000	_	_	_		
Total operating lease commitments	2,794,222	819,622	_	_		
Operating lease expenses recognised as an expense during the period:	199,028	148,579	_	_		

The Group has entered into commercial leases on office space within certain buildings. These leases have an
average life of between 3 to 5 years with renewal options included in the contracts. There are no restrictions placed
upon the lessee by entering into these leases.

(b) Finance lease commitments

The Group had no finance lease commitments for the year ended 31 December 2009.



Cyclopet Pty Ltd has entered into a commercial lease for the PET Facility at Macquarie University Hospital.
 The lease has a term of 10 years and commences upon commissioning of the Hospital.

The Group also has entered into commercial leases on motor vehicles that have an average life of approximately 3 to 5 years.

Continued

18. Commitments continued

(c) Other commitments

			Consolidated		Parent	
		2009	2008	2009	2008	
	Notes	\$	\$	\$	\$	
The company has the following other commitments:						
Not later than one year	(i)	1,757,350	_	_	_	
Due later than 1 year & not later than 5 years	(ii)	975,900	2,733,250	975,900	2,733,250	
More than 5 years	(ii)	_	_	_	_	
Total		2,733,250	2,733,250	975,900	2,733,250	

- (i) Cyclopharm has a 15 month multi-option facility (MOF) provided by the National Australia Bank for \$5.1 million which was renewed in February 2010. At balance date \$1.38 million had been drawn down against this facility.
- (ii) Cyclopharm has an amortising bank bill facility provided by the National Australia Bank of \$1.35 million. At balance date \$1.35 million had been drawn down against this facility. Repayments under the amortising facility are expected to commence in July 2010 and the entirety of the facility must be repaid by 31 July 2011. Of this facility \$407,350 is due for repayment in 2010.

(d) Capital Commitments

			Parent	
	2009	2008	2009	2008
	\$	\$	\$	\$
The company has the following capital expenditure commitments contracted for property, plant and equipment:				
Due later than 1 year &	4,352,503	1,615,000	_	_
not later than 5 years				
Total	4,352,503	1,615,000	_	_

- Cyclopet Pty Ltd entered into a contract with a company specialising in GMP facilities fit outs to fit out the PET facility at Macquarie University Hospital for \$1.3m. Works to the value of \$0.9m had been completed at year end.
- Cyclopet Pty Ltd took delivery of the cyclotron and production tools for the PET Facility at Macquarie University
 Hospital in October 2009 from GE Healthcare. The equipment with a value of approximately \$4.0m is to be settled
 90 days from the commissioning of the PET Facility.

Continued

19. Related Party Disclosures

The consolidated financial statements include the financial statements of Cyclopharm and the subsidiaries as stated under the controlled entities note.

The following table provides the total amount of transactions that were entered into with related parties for the relevant financial year (for information regarding outstanding balances at year-end, refer to Note 8 Trade and other receivables, Note 13 Trade and other payables and Note 14 Interest bearing loans and borrowings):

		Sales to related parties	Purchases from related parties	Other Transactions with related parties	Amounts owed by related parties	Amounts owed to related parties	
Consolidated	Consolidated		\$	\$	\$	\$	
CVC Venture Managers Pty Ltd	2009	_	_	39,160	_	1,870	
	2008	_	_	145,107	_	2,035	
Nucleus Consulting	2009	_	_	_	_	_	
	2008	_	_	63,068	_	_	
VA Consulting Pty Ltd	2009	_	_	75,688	_	8,250	
	2008	_	_	152,284	_	_	

		Sales to related parties	Purchases from related parties	Other Transactions with related parties	Amounts owed by related parties	Amounts owed to related parties
Parent		\$	\$	\$	\$	\$
CVC Venture Managers Pty Ltd	2009	_	_	39,160	_	1,870
	2008	_	_	145,107	_	2,035
VA Consulting Pty Ltd	2009	_	_	75,688	_	8,250
	2008	_	_	152,284	_	_
Cyclomedica Australia Pty Ltd	2009	_	_	_	1,561,294	_
	2008	_	_	_	599,323	_
Cyclomedica Ireland Ltd	2009	_	_	_	_	_
	2008	_	_	_	1,165,635	_
Cyclopet Pty Ltd	2009	_	_	_	4,233,453	_
	2008	_	_	_	1,981,740	_

Ultimate parent entity

Cyclopharm Limited is the ultimate parent entity in the wholly owned group.

Terms and conditions of transactions with related parties

- During the year payments of \$39,160 (2008: \$145,107) were made to CVC Venture Managers (an entity of which Mr Sharman and Mr Gould are Non-Executive Directors) in relation to the rental of office space. Mr Gould does not receive any benefits from CVC Venture Managers.
- In the prior year payments of \$63,068 were made to Nucleus Consulting (an entity controlled by Mr McBrayer) in relation to Mr McBrayer's role as a consultant prior to his appointment as Managing Director on 3 June 2008.
- During the year payments of \$75,688 were made to VA Consulting Pty Ltd (an entity controlled by Mr Sharman).
 Of this amount, payments of \$60,688 for his role as litigation case manager and \$15,000 for his role as a director.
- Cyclomedica Australia manufactures products that are sold to its overseas subsidiaries.



Continued

19. Related Party Disclosures continued

Controlled Entities

	Note	Country of Incorporation	Percentage of equity interest held	
			2009	2008
Cyclopharm Limited	1, 2	Australia		
Controlled entities				
CycloPET Pty Ltd	2	Australia	100%	100%
Cyclomedica Australia Pty Limited	2	Australia	100%	100%
Cyclomedica Ireland Limited	3	Ireland	100%	100%
Cyclomedica Europe Limited	3	Ireland	100%	100%
Cyclomedica Germany GmbH	5	Germany	100%	100%
Cyclomedica Canada Limited	4	Canada	100%	100%
Allrad No 28. Pty Ltd	2	Australia	100%	100%
Allrad No 29. Pty Ltd	2	Australia	100%	100%

Notes

- 1. Cyclopharm Limited is the ultimate parent entity in the wholly owned group.
- 2. Audited by Russell Bedford NSW, Australia.
- 3. Audited by Moore Stephens Nathans, Republic of Ireland
- 4. Audited by Schwartz Levitsky & Feldman & LLP, Toronto, Canada.
- 5. Audited by Bilzanzia GmbH Wirtschaftsprufungsgesellschaft, Germany.

20. Events after the Balance Date

Banking Facilities

In February 2010, the Company renewed its \$5.1m Multi Option Facility with the National Australia Bank.

Continued

21. Auditors' Remuneration

The following total remuneration was received, or is due and receivable, by auditors of the Company in respect of:

	Consolidated			Parent	
	2009	2008	2009	2008	
	\$	\$	\$	\$	
Amounts received or due and receivable by Rough Bedford NSW and associated entities for:	ussell				
Audit and review of the financial statements	93,000	89,000	93,000	89,000	
Other services:					
tax compliance	12,730	8,500	12,730	8,500	
share registry	12,781	20,917	12,781	20,917	
	118,511	118,417	118,511	118,417	
Amounts received or due and receivable by au other than Russell Bedford NSW for:	uditors				
Audit of the financial statements	40,303	70,482	_	_	
Other services	53,103	7,982	_	_	
	93,406	78,464	_	_	
Total auditors' remuneration	211,917	196,881	118,511	118,417	

22. Director and Key Management Personnel Disclosure

In accordance with the Corporations Amendment Regulations 2005 (No.4), the Company has transferred the remuneration disclosures required by AASB 124: Related Party Disclosures from the notes to the financial statements, to the Directors' Report under the heading of 'Remuneration Report'.



Continued

23. Share-Based Payment Plans

(a) Recognised share-based payment expenses

The expense recognised for employee services received in relation to share-based payments during the year is shown in the table below:

	Consolidated		Parent	
	2009	2008	2009	2008
	\$	\$	\$	\$
Expense arising from equity-settled share-based payment transactions (note 4)	74,283	70,023	74,283	70,023

The accumulated share based payment expense to 31 December 2009 was \$217,972 (2008: \$143,689).

(b) Type of share based payment plans

The share-based payment plan is described below. There have not been any modifications to the Long Term Incentive Plan ("Plan") following its approval by members at the Annual General Meeting held on 8 May 2007.

Shares

Long Term Incentive Plan ("Plan") Shares ("Shares") are granted to certain executive Directors and certain employees.

In valuing transactions settled by way of issue of shares, performance conditions and market conditions linked to the price of the shares of Cyclopharm Limited are taken into account. All shares issued have market performance conditions so as to align shareholder return and reward for the Company's selected management and staff ("Participants").

The Shares vest upon the satisfaction of certain performance conditions ("Hurdles") within the term ("Term") specified for Participants in the Plan. The Board has residual discretion to accelerate vesting (i.e. Reduce or waive the Hurdles) and exercise of Shares in the event of a takeover or merger or any other circumstance in accordance with the terms of the Plan.

Shares in relation to which Hurdles have not been satisfied (i.e. that do not vest) will lapse and will not be able to be exercised, except in the circumstances described below. Shares which have not vested will lapse where a Participant ceases employment with Cyclopharm other than on retirement, redundancy, death or total and permanent disablement or unless as otherwise determined by the Board in its absolute discretion.

Where a Participant has ceased employment with Cyclopharm as a result of resignation, retirement, redundancy, death or total and permanent disablement prior to the end of a performance period only Shares that have vested may be retained by the Participant on a pro-rata basis. If an option holder ceases employment for any reasons mentioned above prior to the first anniversary of the grant date, the Participant forfeits all entitlement to Shares.

LTIP Shares issued

At the Annual General Meeting held on 8 May 2007, Shareholders approved the Company's Plan.

Continued

23. Share-Based Payment Plans continued

Options

AASB 2 Share-Based Payment requires that the benefit to an employee arising from an employee share scheme such as the Cyclopharm Long Term Incentive Plan be treated as an expense in which the benefit is gained. No benefit to the employee arises from the Plan Shares as a corresponding loan applies to the issued Shares (although not required to be accounted for in the Financial Statements) instead the employee benefit is deemed to be the implied option ("Implied Option") arising from the Plan.

The International Financial Reporting Council have determined that where employee shares are issued under a non-recourse loan payment plan, the loan assets and the increment to share capital should not be recognised at grant date but rather, the transactions be treated as share options. Consequently the value of the discount which has been determined using a binomial pricing model will be charged to the income statement over the vesting period. Other increments to share capital will be recognized as the share loans are settled by the relevant employees.

c) Summary of shares granted

The following table illustrates the number of movements in share options during the current year:

	2009	2008
Consolidated	Number	Number
Balance at the beginning of the year	3,500,000	2,900,000
Granted during the year	_	1,500,000
Exercised during the year	_	_
Lapsed during the year	(1,100,000)	(900,000)
Balance at the end of the year	2,400,000	3,500,000
Excercisable at the end of the year	_	_
Number of recipients	_	2
Exercise price	_	\$0.25 to \$0.45
Weighted Average Exercise price	_	\$0.34
Exercise period from	_	7/2/08 or 3/6/08
То	_	7/02/2010 or 3/06/2012
Expiration day	_	7/02/2010 or 3/06/2012



Continued

23. Share-Based Payment Plans continued

(d) Option pricing models

The following assumptions were used to derive a value for the Implied Options granted using the Black Scholes Option model as at the grant date, taking into account the terms and conditions upon which the Shares were granted:

Exercise price per option	\$ 0.25	\$ 0.30	\$ 0.35	\$ 0.35	\$0.45	\$0.45
Grant Date	3/06/2008	29/06/2007	3/06/2008	29/06/2007	7/02/2008	29/06/2007
Dividend yield	_	_	_	_	_	_
Expected annual volatility	38%	37%	38%	37%	38%	37%
Risk-free interest rate (p.a.)	7.25%	7.00%	7.25%	7.00%	7.00%	7.00%
Expected life of implied option (years)	2 years	2 years	4 years	3 years	2 years	2 years
Fair value per option	\$ 0.042	\$ 0.124	\$ 0.046	\$ 0.123	\$ 0.004	\$ 0.079
Share price at grant date	\$ 0.210	\$ 0.360	\$ 0.210	\$ 0.360	\$ 0.180	\$ 0.360
Model used	Black Scholes					

Expected volatility percentages used for the Option pricing calculations were determined using historic data over a 12 months and were adjusted to reflect comparable companies in terms of industry and market capitalisation. The Implied Options arising from the Plan are not listed and as such do not have a market value.

24. Prior Period Adjustments

Adjustments to prior period opening balances have been made to recognise deferred tax assets arising from share issue costs (accounted for directly in equity) of \$259,006, being a deferred tax asset and a corresponding credit to contributed equity in the Balance Sheet. A tax expense of \$103,759 was recognised in retained profits to 31 December 2008. EPS was adjusted in the prior period from 1.24 cents to 1.20 cents as a result of the additional tax expense. The comparatives have been amended in this financial report to reflect the above adjustments.

Directors' Declaration

In the opinion of the Directors of Cyclopharm Limited:

- 1 (a) The financial statements and notes of the company and of the consolidated entity are in accordance with the Corporations Act 2001, including:
 - (i) giving a true and fair view of the company's and consolidated entity's financial position as at 31 December 2009 and of their performance for the year ended on that date; and
 - (ii) complying with Accounting Standards and Corporations Regulations 2001: and
 - (b) The remuneration disclosures that are contained in the Remuneration Report on pages 17 to 21 of the Directors' Report comply with the Australian Accounting Standard AASB 124 Related Party Disclosures; and
 - (c) There are reasonable grounds to believe that the company will be able to pay its debts as and when they become due and payable.
- 2. The Directors have been given the declarations required by section 295A of the Corporations Act 2001 from the chief executive officer and chief financial officer for the financial year ended 31 December 2009.

Signed in accordance with a resolution of the Directors:

Janes SMCBreyes

James McBrayer Managing Director

Sydney, 11 March 2010





Russell Bedford

New South Wales

Level 42, Suncorp Place 259 George Street Sydney NSW 2000 Australia

T: **+61 2 9032 3050** F: +61 2 9032 3058

E: mail@russellbedfordnsw.com.au

W: www.russellbedford.com

INDEPENDENT AUDIT REPORT TO THE MEMBERS OF CYCLOPHARM LIMITED

Scope

The financial report and Directors' responsibility

The financial report comprises the statement of comprehensive income, statement of financial position, statement of cash flows, statement of changes in equity, accompanying notes to the financial statements, and the Directors' declaration for Cyclopharm Limited (the company) and the consolidated entity for the year ended 31 December 2009. The consolidated entity comprises both the company and the entities it controlled during that year.

The company has disclosed the information required by paragraphs Aus 25.4 to Aus 25.7.2 of Accounting Standard AASB 124 Related Party Disclosure (remuneration disclosures), under the heading 'Remuneration Report' on pages 17 to 21 of the Directors' Report, as permitted by the Corporations Regulation 2M.6.04.

The Directors of the company are responsible for the preparation and true and fair presentation of the financial report in accordance with the Corporations Act 2001. This includes responsibility for the maintenance of adequate accounting records and internal controls that are designed to prevent and detect fraud and error, and for the accounting policies and accounting estimates inherent in the financial report. The Directors are also responsible for the remuneration disclosures contained in the Directors Report.

Audit approach

We conducted an independent audit in order to express an opinion to the members of the company. Our audit was conducted in accordance with Australian Auditing Standards, in order to provide reasonable assurance as to whether the financial report is free of material misstatement and the remuneration disclosures comply with Accounting Standard AASB 124 Related Party Disclosures. The nature of an audit is influenced by factors such as the use of professional judgement, selective testing, the inherent limitations of internal control, and the availability of persuasive rather than conclusive evidence. Therefore, an audit cannot quarantee that all material misstatements have been detected.

We performed procedures to assess whether in all material respects the financial report presents fairly, in accordance with the Corporations Act 2001, including compliance with Accounting Standards and other mandatory financial reporting requirements in Australia, a view which is consistent with our understanding of the company's and the consolidated entity's financial position, and of their performance as represented by the results of their operations and cash flows, and whether the remuneration disclosures comply with Accounting Standard AASB 124 Related Party Disclosures.

We formed our audit opinion on the basis of these procedures, which included:

- examining, on a test basis, information to provide evidence supporting the amounts and disclosures in the financial report and the remuneration disclosures, and
- assessing the appropriateness of the accounting policies and disclosures used and the reasonableness of significant accounting estimates made by the Directors.

While we considered the effectiveness of management's internal controls over financial reporting when determining the nature and extent of our procedures, our audit was not designed to provide assurance on internal controls.

We performed procedures to assess whether the substance of business transactions was accurately reflected in the financial report and the remuneration disclosures. These and our other procedures did not include consideration or judgement of the appropriateness or reasonableness of the business plans or strategies adopted by the Directors and management of the company.



Independence

In conducting our audit, we followed applicable independence requirements of Australian professional ethical pronouncements and the Corporations Act 2001. We have given to the Directors of the company a written Auditor's Independence Declaration, a copy of which is included in the Directors' Report.

Audit opinion

In our opinion:

- 1. the financial report of Cyclopharm Limited is in accordance with:
 - (a) the Corporations Act 2001, including:
 - (i) giving a true and fair view of the company's and the consolidated entity's financial position as at 31 December 2009 and of their performance for the year ended on that date; and
 - (ii) complying with Accounting Standards in Australia and the Corporations Regulations 2001; and
 - (b) other mandatory professional reporting requirements in Australia.
- 2. the remuneration disclosures that are contained on pages 17 to 21 of the Directors' Report comply with Accounting Standard AASB 124 Related Party Disclosures.

RUSSELL BEDFORD NSW Chartered Accountants

GREGORY C RALPH M.Com., F.C.A.

Partner

Sydney, 11 March 2010



ASX Additional Information

The following information is current at 28 February 2009.

A. Substantial Shareholders

The following have advised that they have a relevant interest in the capital of Cyclopharm Limited. The holding of a relevant interest does not infer beneficial ownership. Where two or more parties have a relevant interest in the same shares, those shares have been included for each party.

Shareholder	No. of ordinary shares held	Percentage held of issued ordinary capital
Stinoc Pty Limited (a subsidiary of CVC Ltd)	30,460,158	17.81%
Chemical Trustee Limited	23,108,303	13.51%
Barleigh Wells Limited	17,052,895	9.97%
Lloyds & Casanove Investment Partners Limited	9,865,180	5.77%
Normandy Finance & Investments Limited and Associates	6,000,000	3.51%

B. Distribution of Equity Security Holders

(i) Analysis of numbers of equity security holders by size of holding as at 28 February 2010:

Category	Ordinary Shareholders	
1 - 1,000	24	
1,001 - 5,000	306	
5,001 - 10,000	202	
10,001 - 100,000	513	
100,001 and over	115	
Total	1,160	

⁽ii) There were 341 holders of less than a marketable parcel of ordinary shares.

C. Equity Security Holders

Ordinary shares

Twenty largest quoted equity security holders	Number held	Percentage of issued shares*
1 Stinoc Pty Limited	30,460,158	17.81%
2 Chemical Trustee Limited	23,108,303	13.51%
3 Barleigh Wells Limited	17,052,895	9.97%
4 Lloyds & Casanove Investment Partners Limited	9,865,180	5.77%
5 Mr Kevin Tay Hak-Leong	6,585,985	3.85%
6 Normandy Finance & Investments Asia Pty Ltd	6,000,000	3.51%
7 Indo-Suez Investments Limited	5,363,822	3.14%
8 Normandy Nominees Ltd	4,620,263	2.70%
9 HSBC Custody Nominees (Australia) Limited	2,986,994	1.75%
10 Derrin Brothers Properties Limited	2,831,655	1.66%
11 Hua Wang Bank Berhad	2,165,740	1.27%
12 Southgate Investments Funds Limited	2,000,000	1.17%
13 ANZ Nominees Limited	1,654,545	0.97%
14 Mr James McBrayer	1,559,090	0.91%
15 Mr John Sharman	1,494,755	0.87%
16 Amanah Raya (Labuan) Limited	1,410,964	0.83%
17 OCI Construction Limited	1,406,054	0.82%
18 Abasus Investments Limited	1,278,916	0.75%
19 City & Westminister Limited	1,255,226	0.73%
20 Newridge Engineers Limited	1,108,459	0.65%
	124,209,004	72.63%

D. Voting Rights

The Company's constitution details the voting rights of members and states that every member, present in person or by proxy, shall have one vote for every ordinary share registered in his or her name.

General Information

Directors

Vanda Gould

Non-Executive Chairman

James McBrayer

Managing Director

David Heaney

Non-Executive Director

John Sharman Executive Director

Excoditio Bilodioi

Company Secretary William Richardson

Registered Office

Cyclopharm Limited

Suite 630, Level 6 1 Queens Road Melbourne Victoria 3004 T: 03 9867 2811 F: 03 9820 5957

Cyclomedica Australia

Building 75
Business & Technology Park
New Illawarra Road
Lucas Heights NSW 2234
T: 02 9541 0411
F: 02 9543 0960

CycloPET

Building 75 Business & Technology Park New Illawarra Road Lucas Heights NSW 2234

Cyclomedica Canada

Suite 454-2025 Guelph Line Burlington ON L7P 4X4 Canada

Cyclomedica Germany

Berliner Str. 28-30 D-38226 Salzgitter Germany

Cyclomedica Europe

Biôpole Clermont-Limagne 63360 Saint Beauzire France

Cyclomedica Ireland

Ulysses House Foley Street Dublin 1 Ireland

Auditors

Russell Bedford NSW

Level 42, Suncorp Place 259 George Street Sydney NSW 2000

Share Registry

Gould Ralph Pty Ltd

Level 42 259 George Street Sydney NSW 2000 T: 02 9032 3000 F: 02 9032 3088

Bankers

National Australia Bank

Level 2, 151 Rathdowne Street Carlton Victoria 3053

Solicitors

Piper Alderman

Level 24, 385 Bourke Street Melbourne Victoria 3000

Stock Exchange Listing

The ordinary shares of Cyclopharm Limited are listed on the Australian Securities Exchange Ltd (code: CYC).



This page has been intentionally left blank.

